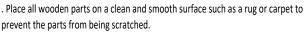


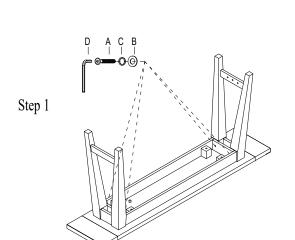
ASSEMBLY INSTRUCTION 025 - 925 BRIXTON SOFA TABLE

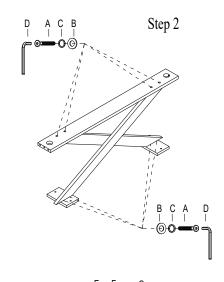
www.kincaidfurniture.com Phone: 828-728-3261.

IMPORTANT NOTES:

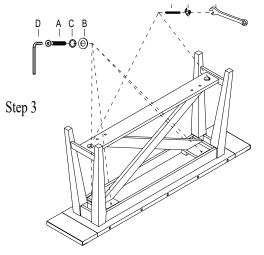


- . Check to be sure that you have all parts and hardware.
- . Remove all wrapping materials, including staples and packing straps before you start to assemble.
- . Do not tighten all screws and bolts until completely assembled.
- . Keep all hardware out of the reach of children.





| No. | Dimension | Shape | Quantity |
|-----|-------------------------------|-------|----------|
| A | Bolt 5/16"*38mm | | 16pcs |
| В | Flat washer 5/16"*Ø19 | 0 | 16pcs |
| С | Lock washer 5/16" | 0 | 16pcs |
| D | Allen Key 4mm | _ | 1pc |
| Е | Thread Rod (5/16*88mm) | _ | 2pcs |
| F | Cueved Slotted Washer (5/16") | 6 | 2pcs |
| G | Wrench (12mm) | 8 | 1pc |



MADE IN VIETNAM