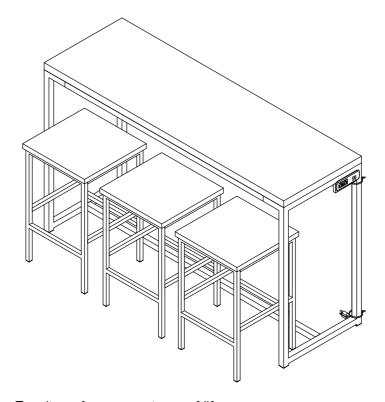


ASSEMBLY INSTRUCTIONS COASTER FINE FURNITURE



Fine Furniture for every stage of life

182255 4PC SET

REVISION 0: 10/28/2022

PAGE 1 OF 10

ITEM:182255

ASSEMBLY INSTRUCTIONS



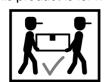
ASSEMBLY TIPS:

- 1. Remove hardware from box and sort by size.
- 2. Please check to see that all hardware and parts are present prior to start of assembly.
- 3. Please follow attached instructions in the same sequence as numbered to assure fast & easy assembly.



WARNING!

- 1. Don't attempt to repair or modify parts that are broken or defective. Please contact the store immediately.
- 2. This product is for home use only and not intended for commercial establishments.





PARTS IDENTIFICATION

A	BAR TABLE TOP PANEL	1PC	
В	BAR TABLE LEFT FRAME	1PC	
С	BAR TABLE RIGHT FRAME	1PC	
D	BAR TABLE TOP CROSSBAR	2PCS	}
E	BAR TABLE BOTTOM CROSSBAR	1PC	
F	POWER OUTLET	1PC	
	PAGE 2 OF 10	COASTERFURNITURE	COM

ITEM:182255 ASSEMBLY INSTRUCTIONS PARTS IDENTIFICATION



G	CHAIR TOP PANEL	1PC
н	CHAIR FRONT FRAME	1PC
I	CHAIR LEFT FRAME	1PC
J	CHAIR RIGHT FRAME	1PC
к	CHAIR CROSSBAR	2PCS

NOTE: QUANTITIES SHOWN ARE FOR ONE TABLE AND ONE STOOL

ITEM:182255 ASSEMBLY INSTRUCTIONS HARDWARE IDENTIFICATION



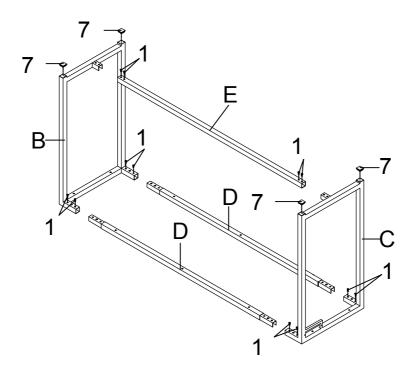
1	SHORT BOLT (1/4" x 12mm SR)		28PCS		
2	MEDIUM BOLT (1/4" x 32mm SR)		4PCS		
3	LONG BOLT (1/4" x 45mm SR)		8PCS		
4	SCREW (4.0 x 45mm)		6PCS		
5	POWER BOLT (3/16" x 12mm)		2PCS		
6	SMALL CAP (20 x 20mm)		4PCS		
7	LARGE CAP (30 x 30mm)		4PCS		
8	WASHER (ø16mm)		6PCS		
9	RESTRAINT STRAP		2PCS		
10	ALLEN WRENCH (4mm)		1PC		
NOTE: QUANTITIES SHOWN ARE FOR ONE TABLE AND ONE STOOL					

NOTE: QUANTITIES SHOWN ARE FOR ONE TABLE AND ONE STOOL

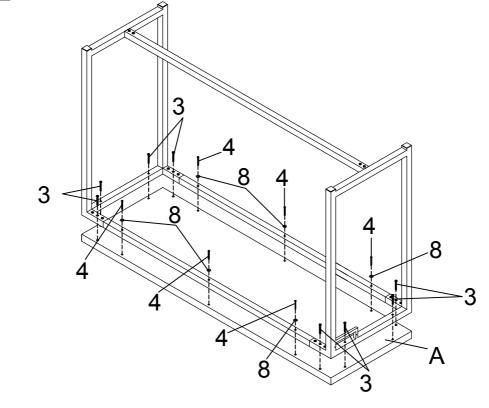


STEP 1

Do not tighten until each step is completed or instructed.



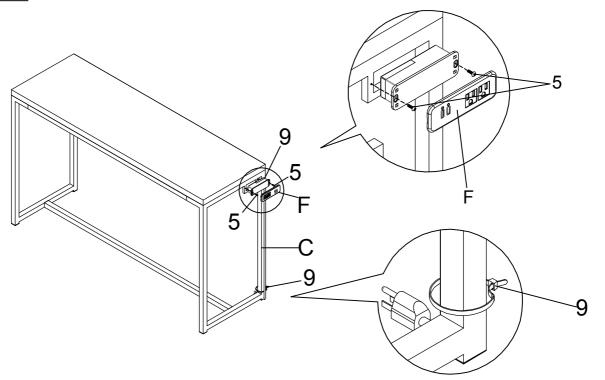
STEP 2



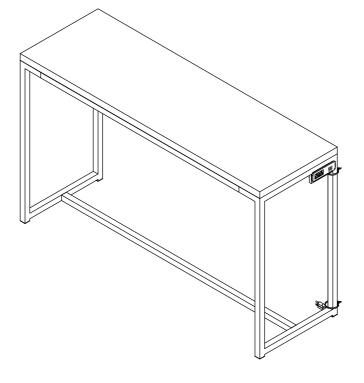
PAGE 5 OF 10



STEP 3



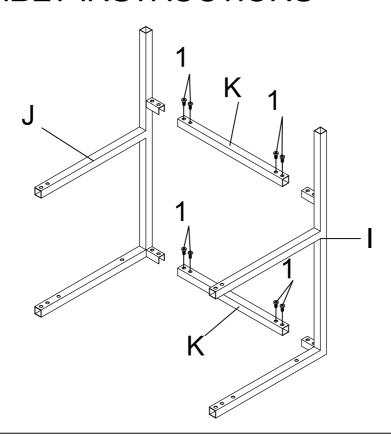
STEP 4 COMPLETE



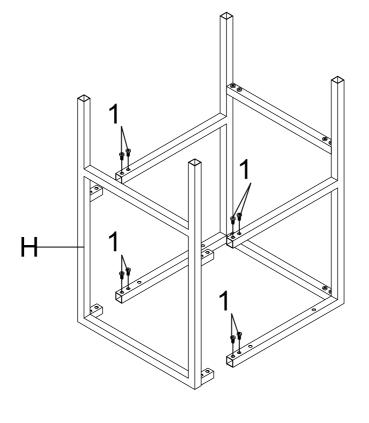
PAGE 6 OF 10



STEP 5



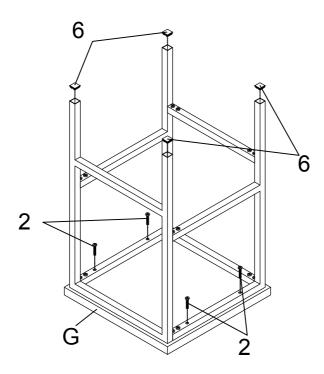
STEP 6



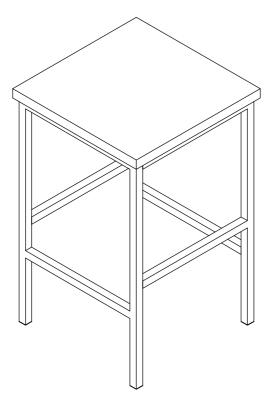
PAGE 7 OF 10



STEP 7



STEP 8 COMPLETE

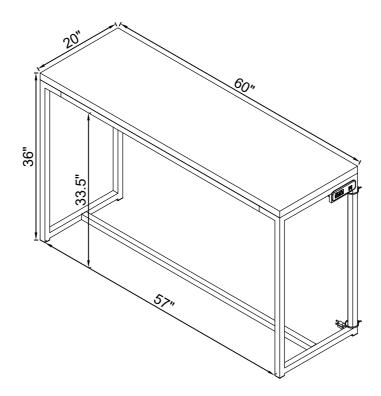


PAGE 8 OF 10



Product Size: 1524 X 508 X 914 H (MM)

Product Size: 60" X 20" X 36"

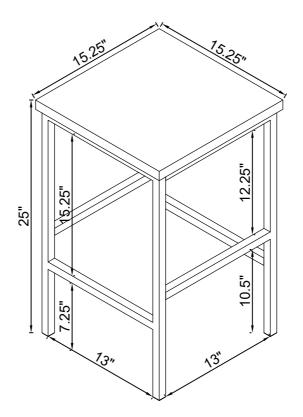


Note: Dimension tolerance ±5%



Product Size: 387 X 387 X 635 H (MM)

Product Size : $15\frac{1}{4}$ " X $15\frac{1}{4}$ " X 25"



Note: Dimension tolerance ±5%