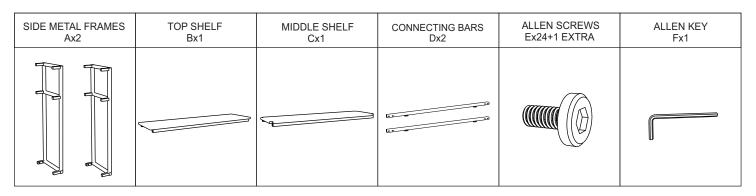
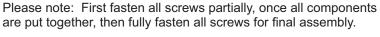
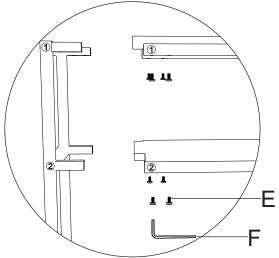
## Assembly Instructions Quarles Console Table

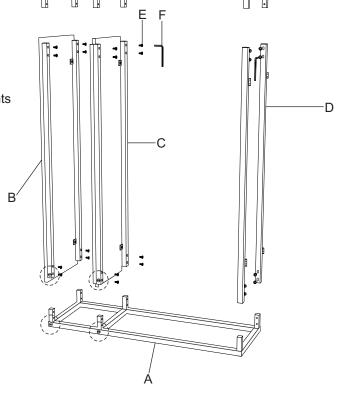


Recommended 2 persons assembly.

·Place the metal side frame on floor on a protective surface.
·Align top shelf, middle shelf and both the base bars as shown.
·Secure all components with help of Allen Screws as shown.







Suggested to align the top & middle shelf corner with the marked labels on the side shelf.



Flip the table, adjust the levellers if needed and its ready for use.