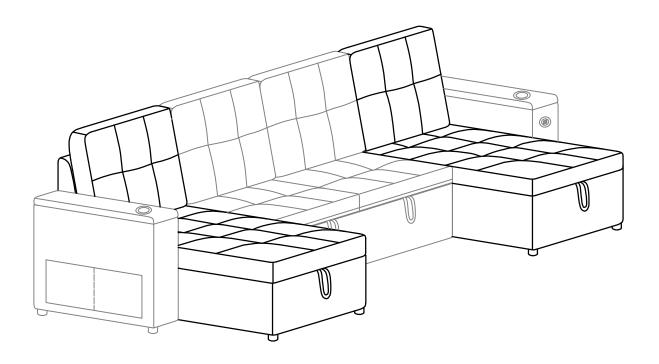


Assembly Instruction





Safety and care advice

Important-Please read these instructions fully before starting assembly

Thanks for your purchase. Before the assembly please follow the instructions to check if all the spare parts and screws are intact.

- Considering the size and weight of the sofa, we recommend two adults to assemble the sofa, on a carpeted or padded area, in the room that it is intended for. Approximate assembly time: 30 minutes.
- Please do not throw away any of the packaging or the instruction until you have checked all the components and hardware and the furniture is fully assembled. Please ensure that the packaging is disposed in a safe and environmentally friendly way.
- Keep all components and packaging out of reach

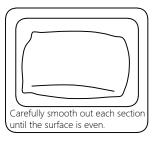
 Please do not take off the cover, and do not wash. of children or animals to avoid the risk of choking or suffocation.

Your cushions come vacuum packed and sealed for shipping. To restore the cushion's original shape, follow the steps below.



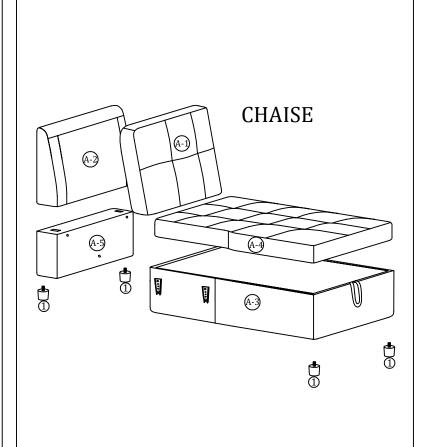






After packing up, place them in somewhere dry and ventilated. After about 72-96 hours. It can be restored to the best use condition.

Assembly Instruction of Sofa



Structural accessories







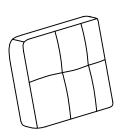
① 4PCS **Sofa leg**

② 3PCS

(3) 2PCS

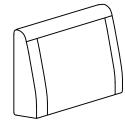
Knob Bolt Latch

Main structure accessories



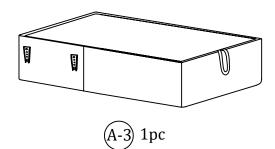
(A-1) 1pc

Backrest

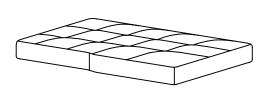


(A-2) 1pc

Back frame

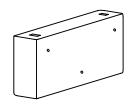


Chaise Frame



A-4) 1pc

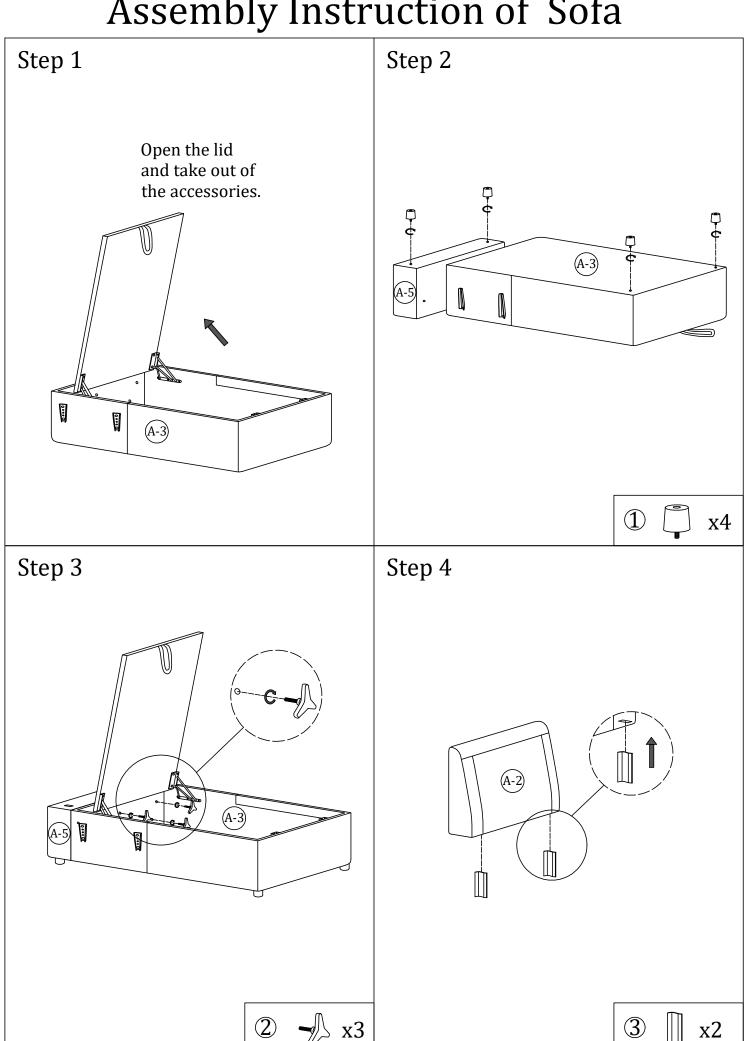
Cushion



(A-5) 1pc

Back Frame Holder

Assembly Instruction of Sofa



Assembly Instruction of Sofa

