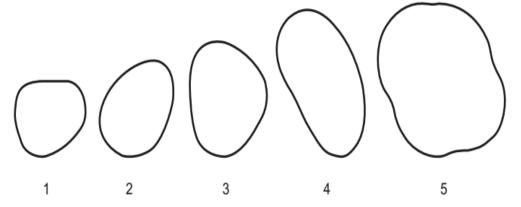
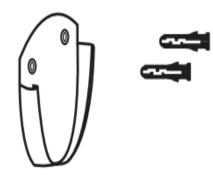


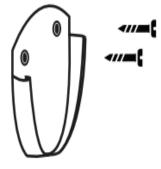
Glass Wall Gems



Step 1



Position metal hanger on wall in desired locationGently tap the wall anchors into the hanger and wall Step 2



-Place two screws into the holes, where anchors were placed, with a screwdriver -Check that metal hanger is securely attached to wall Step 3

-Place desired wall gem onto metal hanger