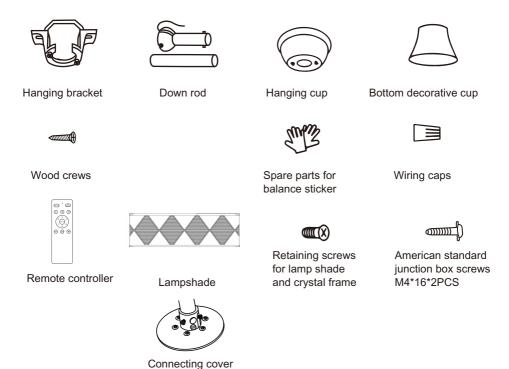
# PRODUCT DESCRIPTION

The soft wind warms the lamp Warms you and me



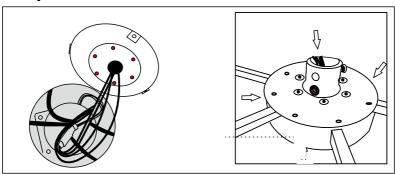
# 1. Components and parts verification

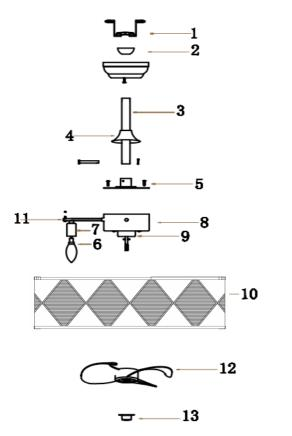
Before you installation, please checking the parts one by one as below:



# 2.Fan lamp installation diagram

#### step1





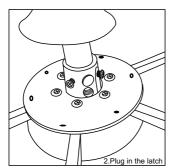
- 1.Mounting bracket
- 2.Imperial crow
- 3. Hanger rod
- 4.The horn cup
- 5.Rotary union
- 6.Optical source
- 7.Lamp cup
- 8. Light ancient
- 9.electricalmachinery
- 10.Lampshade
- 11.Elbow pipe
- 12.Fan leaf
- 13.Fan screw cap



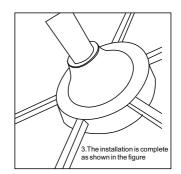
The cage holes maybe small or some bulbs, Please kindly install bulbs first before put ceiling fan to ceiling.

Then align the lamp with the hole on the iron sheet along the hole and screw it

## step 2

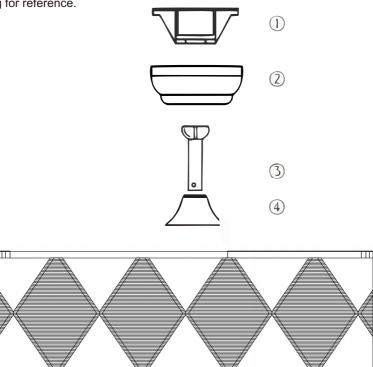


## step3



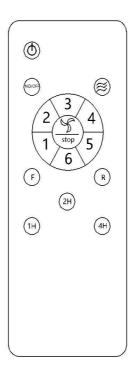
First, unscrew the four screws on the motor, then align the holes or the lampshade and motor, use the screws through the two holes, and tighten. Please check the

drawing for reference.





#### **Dimmable Remote**



#### Fan lamp remotr controlinstructions

Main switch

F) Forward rotation

Light switch

(R) Reversal

(1H) Flxed time 1 hour

(2H) Fixed time 2 hours(learning code)

❤ Fan off

(4H) Fixed time 4 hours

Fan gear kry Gear1-6

Remote control batteryNo. 7 1.5V\*2

# WARRANTY

Thanks for choose our product!

About Ceiling Fan, we will provide you promise and service as below:

#### **Warranty Time**

- 1. Fan Motor: Within 1 years for free replace from order date.
- 2.Remote: Within 1 years for free replace from order date.
- 3.Other Parts: Within 1 years for free replace from order date.

#### Scope of warranty

The manufacturer warrants that the lamp can be repaired within 2 years from the date of purchase. During the warranty period, if there is any problem with the lamp, you can contact the relevant staff to repair or replace the product, The premise is that the failure of the product occurs under normal use, rather than the failure caused by man-made intentional damage. This warranty does not apply to the product failure caused by misuse, abuse, man-made damage, etc.

#### Out of warranty

This warranty does not apply to any product that is found to be faulty due to improper installation, improper setting or use not in accordance with the instructions. This warranty does not apply to the product failure caused by human damage, artificial change, misuse, abuse or wrong installation. This warranty does not apply to the repair of the external surface of the product, such as scratch, wear, weathering, etc., which are considered as normal wear parts of the product.

#### Temte control matching code

- 1.If the remote contlol is not used for along time, Please remove the battery.
- 2 .Remote control matching code:Tum on the power. Pressthepaircodebuttonwithin5secondsofthelighton,When you hear two"tick" sound or thelightflashes,thecodematchessuccessfully.If you

need to match the code again, You need to wait 30 seconds before turning on the power andrepeattheabove operation,







#### **Return/Replacement Policy**

We are sorry for you not satisfied on our product When you choose Return / Replacement, please checking policy carefully as following:

#### **Period of Validity**

After you get package within 30 days.

#### **Defect of Product**

Due to the product defect, you want to return it, we suggest you contact us first, we will replace parts you need for free.

#### **Return Package Must Be**

- 1.Complete parts of the product.
- 2. Non trace of use or installation.
- 3.Original package and foam box.
- 4.No-influence second selling.

#### **Privacy Protection**

All provide contact way for help only ,will promise protect your privacy.thanks for youecooperation and support