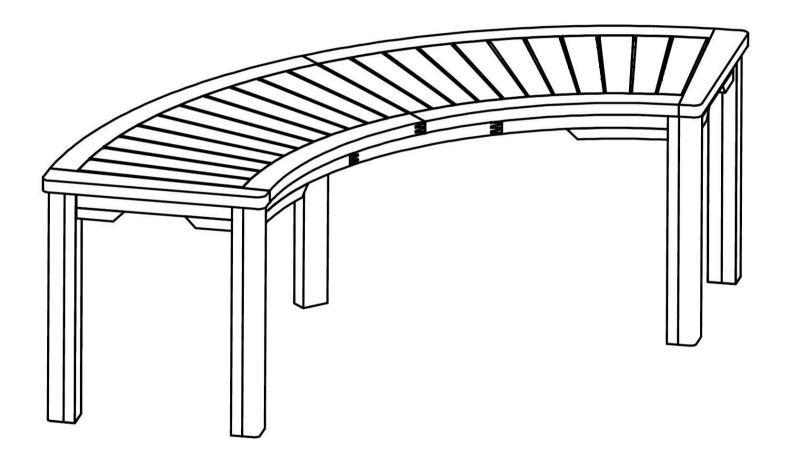


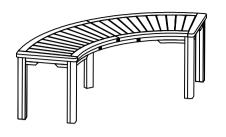


#### **NOTE:**

- Read all instructions before starting
- Do not tighten using power tools
- No additional tools required
- Do not completely tighten any bolts until the unit is fully assembled and sitting on a level surface



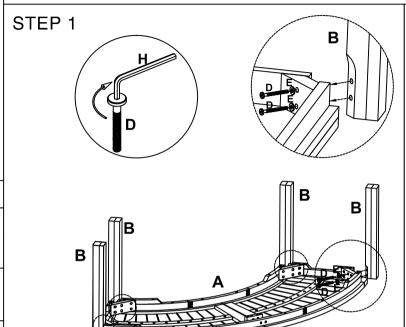
# **DESCRIPTION**

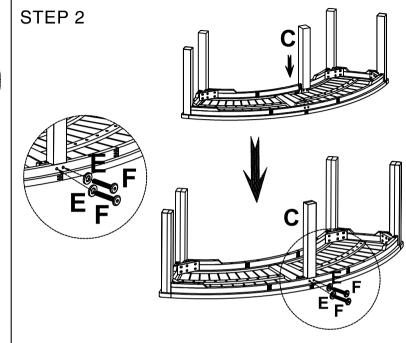


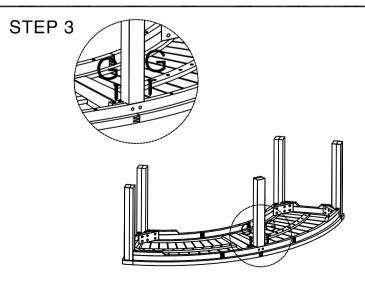
NO.	HARDWARE	Q.TY
Α	Seat	1PC
В	Legs	4PCS
С	Middle Leg	1PC

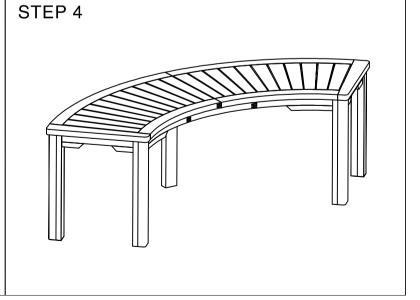
NO.	HARDWARE		Q.TY
D	9	8x55 Bolt	8 PCS
E		8.5x20x2 Wesher	10 PCS
F		8x65 Bolt	2 PCS
G	)	4x20 Screw	2 PCS
Н		M4 Allenkey	1 PC

# **ASSEMBLY INSTRUCTION**













Thank you for purchasing this product. With some simple care and maintenance, you'll be able to enjoy this product for many yearsž

This product has been treated with an oil based sealer. If used outdoors, we recommend re-sealing this product with an oil-based water-proof sealer each season to increase it's life expectancy and maintain it's original look. Cover this product or move it indoors during harsh weather to prevent excessive weathering.

## Warnings!!

- Use care when assembling or moving this product to avoid personal injury
- Always check for cracks or damage before using. If any are detected DO NOT USE
- Never stand or sit on bench
- Maximum wt is 400 LBS. Never exceed that weight
- Do not use chair when under the influence of alcohol or drugs
- Seller is not responsible for any injuries that may occur when using this bench

### Warranty:

- Limited one year Warranty due to manufactures defects
- For technical questions or troubleshooting, please email service@patiowise.com