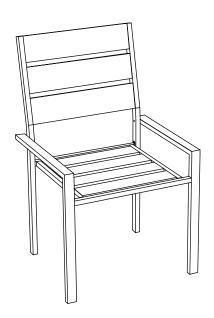
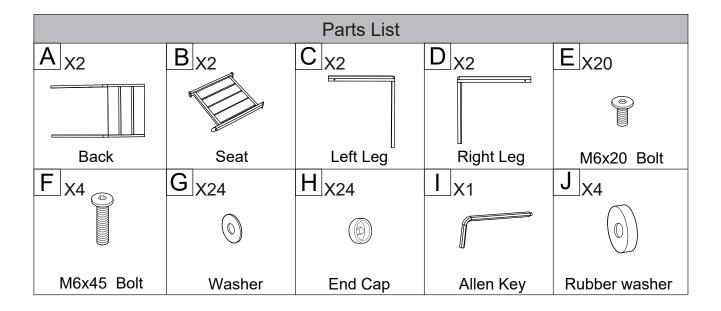
ASSEMBLY INSTRUCTIONS

- Dining Chair -



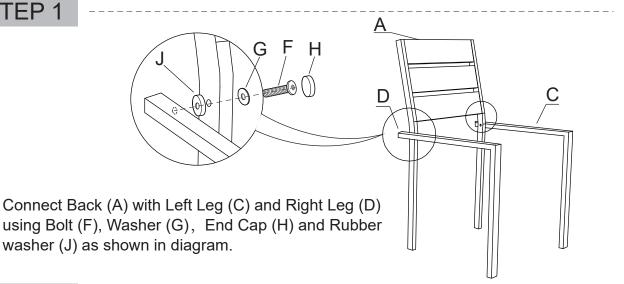
Attention

- 1.THE PATIO DINING SET COMES WITH 4 SEPARATE BOXES AND MAY ARRIVE AT DIFFERENT TIME, PLEASE BE PATIENT!
- 2.All bolts should be hand tightened securely before use. Never use power tools or excessive force during assembling and tightening of bolts.
- 3.Please check the part list carefully and contact us if there is any problem. We recommend to assemble with 2 people.

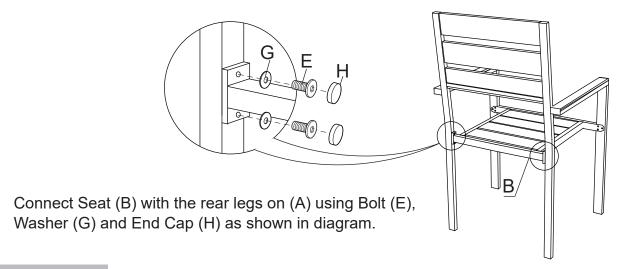


Assembly Guide

STEP 1



STEP 2



STEP 3

