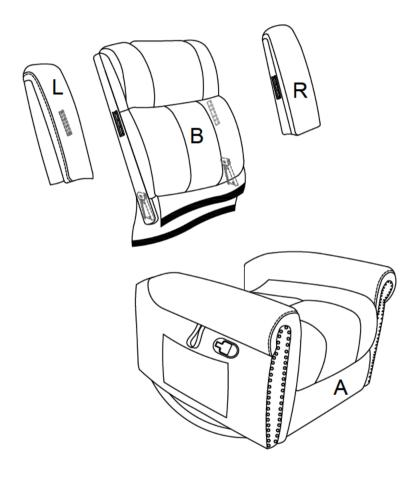
INSTALLATION MANUAL



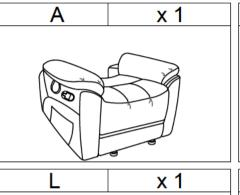


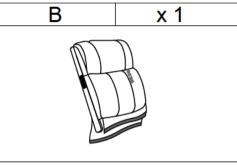


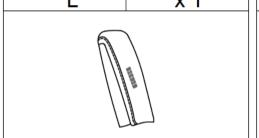
EXPLOSIVE VIEW

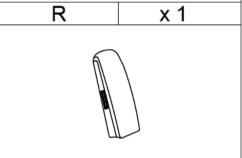




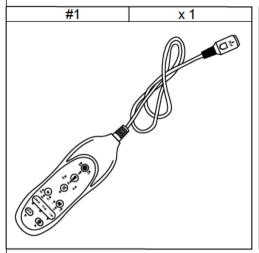


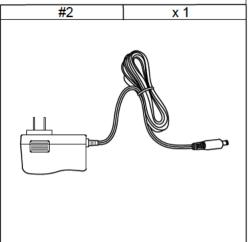


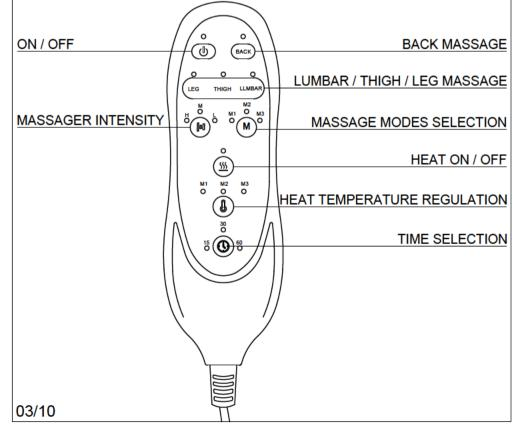


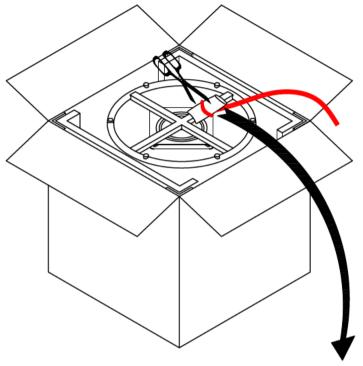


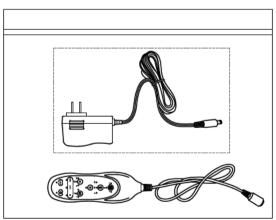
HARDWARE LIST

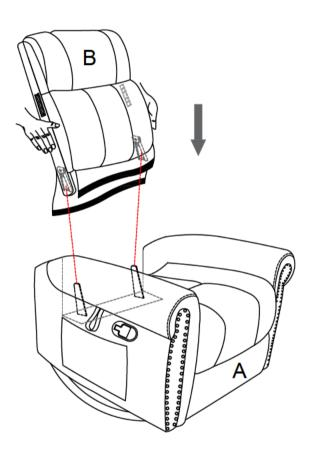


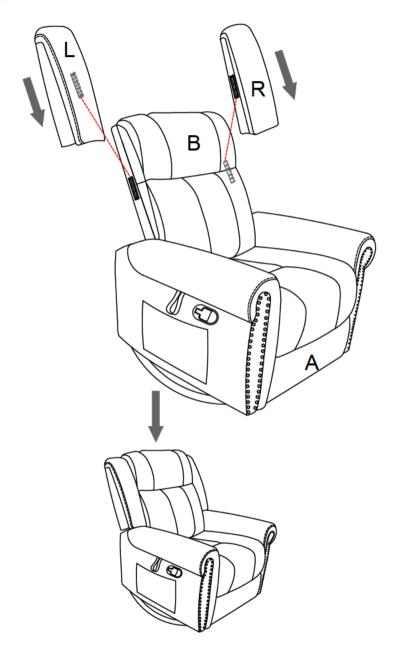


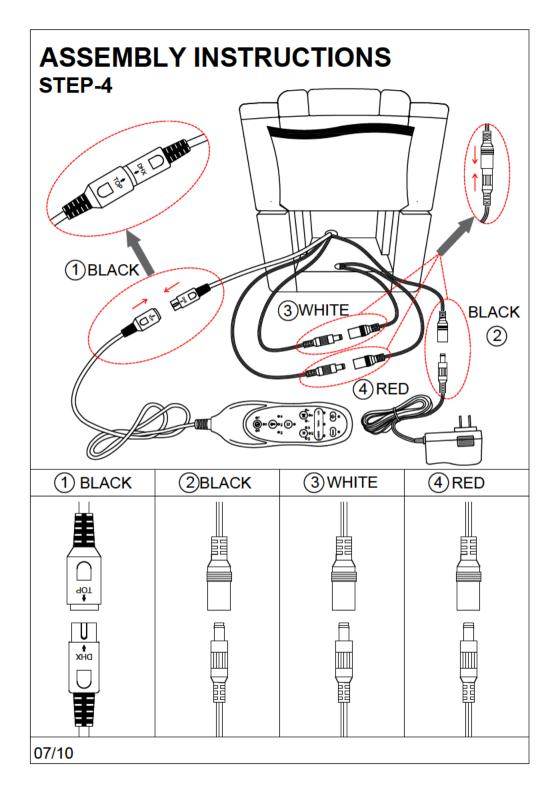


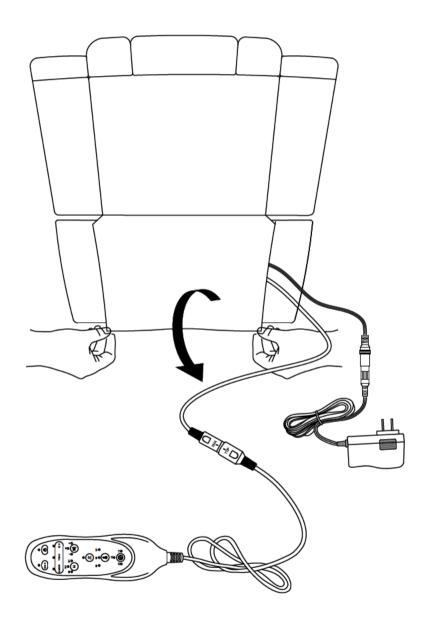


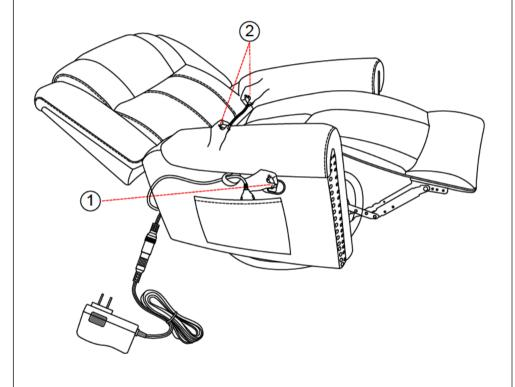












ATTENTION

- 1. When assembling and using this product, basic safety precautions should always be followed to reduce the risk of personal injury and damage to equipment. Please read all instructions before assembly and use.
- 2. Check all bolts for tightness before and during usage.
- 3. Colors may vary slightly from the photo because of photography and printing.

MAINTAINANCE AND WARNING

- 1. Keep Furniture away from heat sources.
- 2. Check bolts/screws periodically and tighten them if necessary.
- 3. This unit is intended for use only with the products and/or maximum weights indicated. Use with other products and/or products heavier than the maximum weights indicated may result in instability or cause possible injury tolerances.
- 4.Do not clean furniture with harsh cleaner or polishes.Do not use detergents, Solvents, abrasives, spray packs or leather cleaner. Use non-color mild soa with warm water to clean spills(Mix 1:09 soap to water).
- 5.Do not place furniture under direct sunlight,material will possibly fade over time.
- 6.Do not use on site dry cleaning machine. Children should not climb or jump on the furniture.
- 7.Do not write on furniture that is not protected by a padded barrier.

WARRANTY

- 1.Our commitment is to deliver exceptional products and ensure the utmost satisfaction for every customer. We go the extra mile to meet your specific product or service needs.
- 2. Enjoy a worry-free experience with our 30-day warranty, starting from the moment your item is received. To facilitate any warranty claims, kindly provide your order details, such as the order number or item receipt. Even if your item is beyond the warranty period, we are still here to assist you.
- 3. Find replacement parts effortlessly by purchasing them directly from our company, subject to availability.