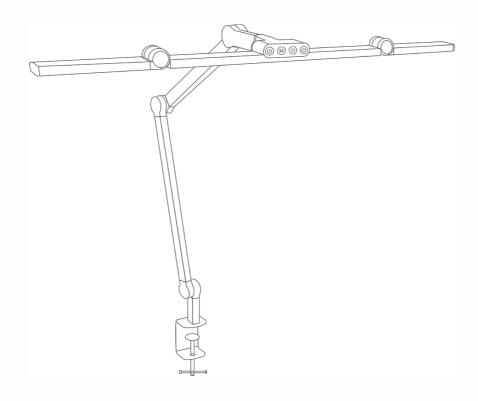
Installation Manual



LED DESK LAMP WITH SWING ARMS

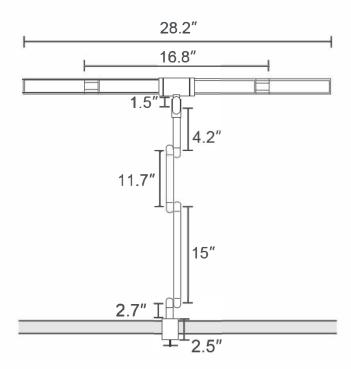
PRODUCT FEATURES

- Energy efficient LED
- 5 levels of adjustable color temperature and brightness
- · Auxiliary side lighting with adjustable angles
- · Automatic brightness adjustment with sensor function

PACKAGE CONTENTS

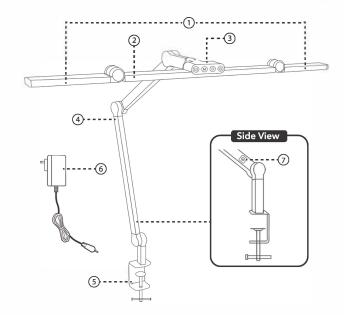
- 1 x LED Desk Lamp
- 1 x Power Adapter
- 1 x Installation Manual

DIMENSIONS



PRODUCT DIAGRAM

- 1 Side Auxiliary Lights
- (2) Main Light
- (3) Control Panel
- 4 Lamp Arm
- (5) Desk Clamp
- 6 Power Adapter
- Power Adapter Port



SPECIFICATIONS

Optical Parameters

option i didiliotoro		
Luminous flux	1380lm Rmark: (±10%) @ 100%Lm)	
Color Temperature	3000-6000K±275K	
Brightness/CCT adjustment methods	Touch	
LED Specification	2835 0.5W 150mA LM:60-65LM, CRI:90 140PCS Led total	
LED Lifespan	>40000 Hours	
CRI	Ra≥90	
Lux	>1700LUX	

Structural Data

Oli dollar di Dala		
Housing material	PC, ABS, Aluminum alloy, Iron	
Surface treatment process for Alum profile	Powder spraying 4	
Number of spindles	7	
Rotary shaft torque	10kg, 20kg, 35kg	
Spindle lifespan	20000times	

AC Adapter Data

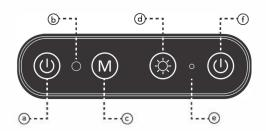
Rated input	AC 100~240V 50/60Hz, 0.8A	
Rated output	DC24V±5%	
Rated current	DC 1A	
Rated power	24W	
Power factor	0.5±0.05	
Usage environment	-10°~40°C	
Certificate	CE, ROHS, ETL, PSE, CCC, UKCA	
Cable length	2m	
Plug	5.5*2.1*10MM L-shape	
Connector Type	DC plug diameter 5.5mm	

Lamp Data

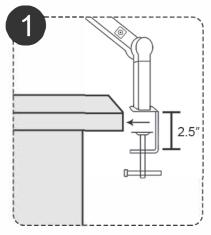
Rated input	AC 100 ~ 240V 50/60Hz, 0.1A
Rated power (Adapter+Lamp)	19W±10%
Lamp Certification	CE, ROHS, UKCA, FCC

Usage Environment (Indoor Only)

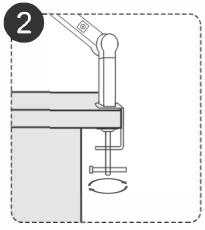
Working temperature	-20°~45° C
Working humidity	0%-85%RH
IP protection level	IP20
Lifespan	≥20000hours



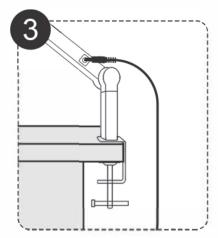
	Button	Functionality
а	(b)	Main center light power Short press: Turn on/off main light. Memory function will store the last settings.
Ь	•	Ambient light sensor
©	M	Color Temperature Adjustment Short press: 5 temperature settings 3000K-3500K-4000K-5000K-6500K Long Press: Stepless tempering (3000-6500K)
a	*	Brightness adjustment Short press: 5 brightness levels (20%-40%-60%-80%-100%) Long press: Stepless Dimming (20%-100%)
e	•	Automatic brightness indicator When the automatic brightness setting is on, the blue indicator light will be on.
f	(b)	Auxiliary side light power & automatic brightness setting. Short Press: Turn on/off auxiliary lights. Long Press: Turn on/off automatic brightness adjustment. Brightness will automatically adjust depending upon the ambient light levels in the room.



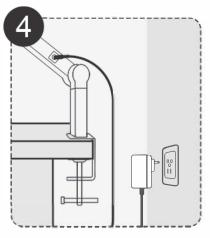
① Open the clamp until it is wider than the thickness of the desk. Compatible with desks up to 2.5" thick.



② Place the Clamp over the edge of the desk in the desired location, then tighten the clamp handle until it is secure, and the clamp does not move.



3 Connect the Power Adapter to the Port on the lamp.



4 Plug the Power Adapter into the wall outlet.