

### Double Wide Study Carrel with Adjustable Legs and Top Shelf

### Before You Begin:

Please identify all component parts and hardware pieces required before you begin. Carefully remove all of the components from the packaging and set aside for assembly. Assemble on a soft surface to prevent scratching during assembly.

### Caution:

Tighten all components securely before use. Failure to do so may result in personal injury.DO NOT use any sharp objects to open plastic wrapped components as damage to product or components may result.

### Warning:

CHOKING HAZARD - Small Parts. Adult Assembly Required.

DO NOT ALLOW CHILDREN TO CLIMB ON FURNITURE

Online Assembly Instructions: http://ftp.flashfurniture.com/AssemblyInstructions/MT-M6222-DBLSC-OAK-GG.pdf

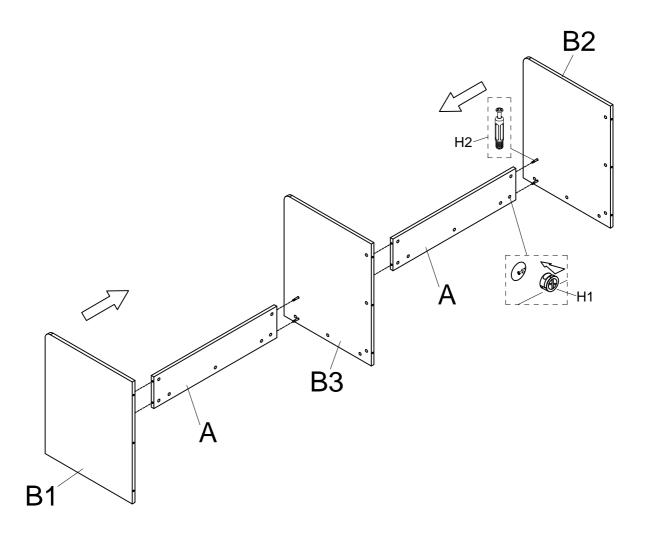
Customer Service email: CustomerExperience@belnick.com | Phone: 866-552-2810

MT-M6222-DBLSC-GRY-GG & MT-M6222-DBLSC-OAK-GG

# PARTS

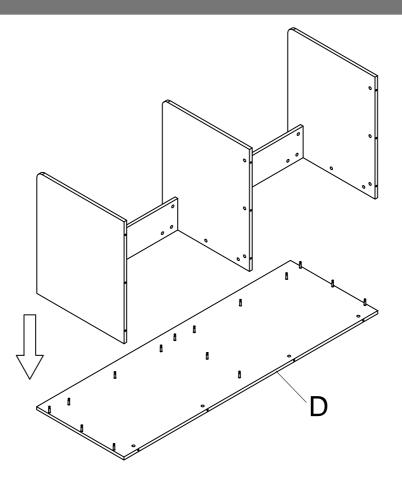
А	2	Top Panel	H5	40	
B1	1	Left Side Panel			
B2	1	Right Side Panel	H6	4	Black Bracket
В3	1	Middle Side Panel			
С	1	Bottom Panel			Adjustable Leg
D	1	Back Panel	H7	4	
H1	36	Cam Lock _			
H2	36	Cam Post	Н8	4	Zinc Bracket
НЗ	2	_ Grommet Cap_			 
H4	2	Grommet Sleeve			

# STEP 1

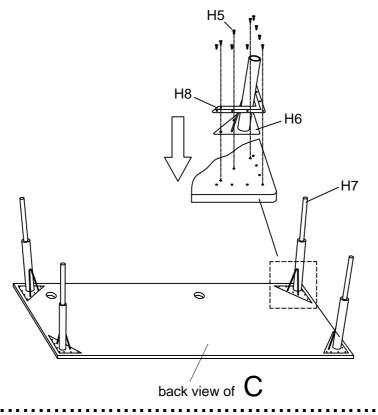


Thank you for your purchase!

# STEP 2



# STEP 3



Thank you for your purchase!

# STEP 4 STEP 5 H3 H3 Thank you for your purchase!