

INSTALLATION GUIDE

David Weeks for Tala Reflection Table Lamp

Responsibly designed in Brooklyn, for people everywhere

Thank you for making the switch to Tala. Discover the full Tala family at us.tala.co.uk

BEFORE STARTING

Please read instructions thoroughly before installation and keep them for future reference. Please take extreme care when dealing with electrical equipment.

IMPORTANT

Bulb must be installed in fixture before turning on.

WARNING

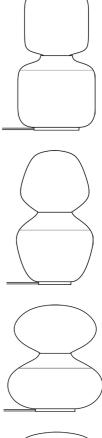
Ensure power is turned OFF before inserting plug.

CARE AND CLEANING

We recommend cleaning with a soft dry cloth. Do not use abrasive materials as these will damage the finish of the product.

WARRANTY AND AFTER-CARE

This product has a three-year warranty. If there appears to be a functional defect with the product during this time, please contact our team at customerservice@tala.co.uk. The external flexible cable or cord of this luminaire cannot be replaced; if the cord is damaged, the luminaire shall be destroyed.

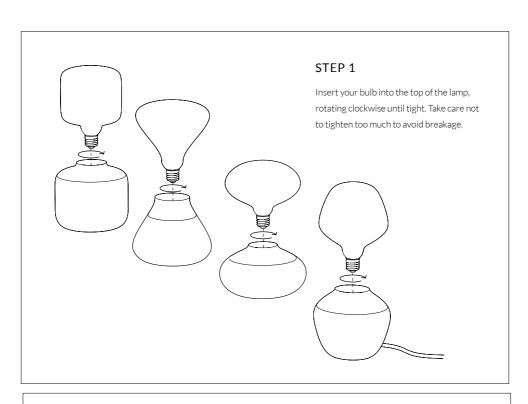


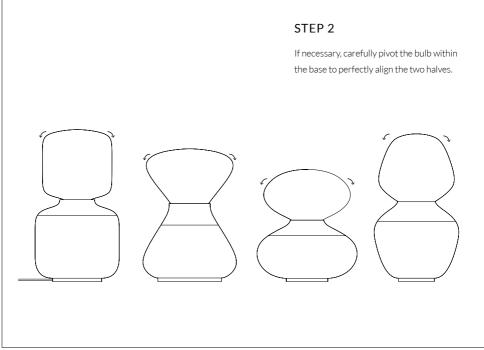


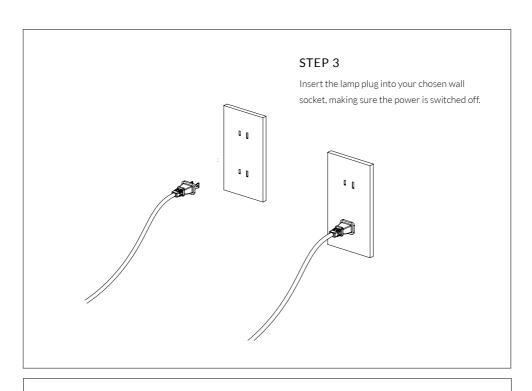


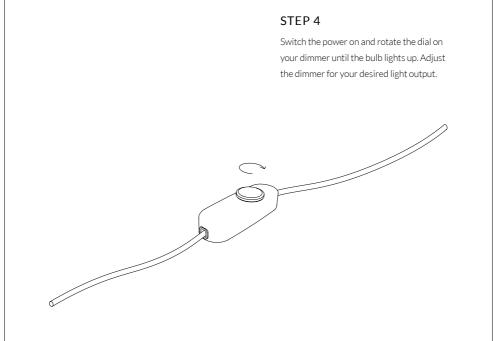














The Reflection range is the first in a trilogy of design collaborations between Tala and the award-winning New York designer, David Weeks.

For more information on the collaboration, visit: us.tala.co.uk/david-weeks-for-tala