
Shower Wall Kits TWKE

transolid

Titan Eco[®]

FEATURES

- Panels are each 4mm thick with 3 layers; a sandwich of thick aluminum on both the surface and back with a strong mineral resin core in the middle for strength.
- Technical qualities provide for strength and stability, with a structure that is highly water resistant.
- Super high resolution digital images are transferred to a specialized aluminum panel that yields an appearance of genuine stone, porcelain or concrete.
- Surfaces are highly scratch resistant and are available in super high gloss finish.
- Mono-Tone and Two-Tone wall kits are available.
- Panels are extremely lightweight, weighing 1.3 lbs/sq. ft. for easy installation and handling.
- Fabrication is done with regular carbon steel tools, using a circular saw and an aluminum cutting blade.
- Panels can be used either in the shower or on bathroom or other room walls for a luxurious natural stone look.
- Kit includes (3) panels (two 48" x 96"and one 39" x 96"), (2) flat inside corner trims in same color in 48" wide panel and (2) aluminum outside edge trims.



OPTIONS


• Corner and center storage kits are available for installation with shower wall kits, as well as storage pods & caddies, grab bars, storage shelves, shower seats & benches are available to coordinate with the walls..

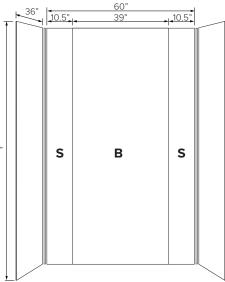
Two-Tone Finish

Wall Kit Models

| Model No. | Overall Size L x W x H | Actual Side Panel Width | Actual Back Panel Width | Ship Wt.(lbs) |
|------------|---------------------------|----------------------------|----------------------------|------------------|
| TWKE603696 | 60"x36"x96" | (2) 48" × 96" | (1) 39"× 96" | 136 |

To Be Specified: Mono-Tone Finish





* **S** represents (2) 48"x 96"panels which can be used on two sides and back of the shower. **B** represents (1) 39"x 96" panel which is used as center of the shower back wall.