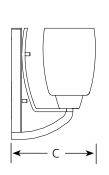
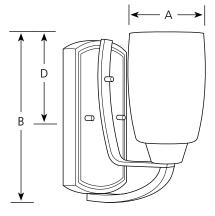
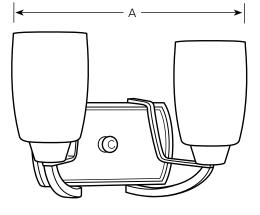
	Finish		Lamping	<u>A</u>	<u>B</u>	<u>C</u>	<u>D</u>	
	Brushed Nickel	Antique Bronze	1 (m) 100w	4-1/2	8-1/4	6-1/4	3-7/8	
			2 (m) 100w	12-1/2	8-1/4	6-1/4	5-1/2	
			3 (m) 100w	21	8-1/4	6-1/4	5-1/2	
			4 (m) 100w	29-1/2	8-1/4	6-1/4	5-1/2	







Dimensions (Inches)

Specifications:

<u>General</u>

- Etched tulip shaped glass shades, 4" dia. x 5-1/4" T, 1-5/8" dia. center hole
- Flat steel arms
- Brushed Nickel is plated
- Antique Bronze is hand painted
- Steel construction
- Companion chandelier, hall and foyer, pendant, and close to ceiling

Mounting

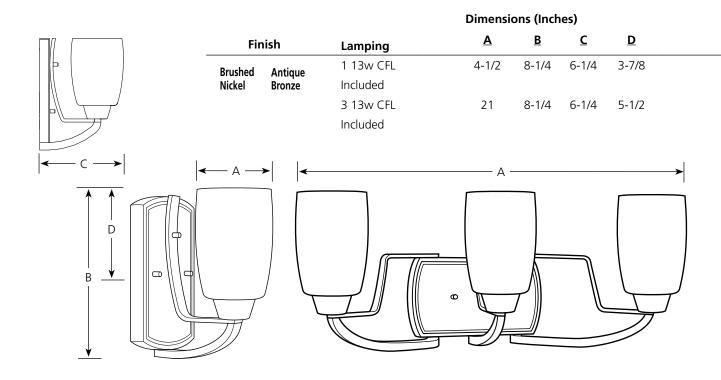
- Wall mounted
- Backplate dimensions:
 - 4-1/2 " W x 7-3/4" T x 3/4" deep
 - o 7-3/4" W x 4-1/2" T x 3/4" deep
- Canopy covers a standard 4" hexagonal outlet box
- Can be mounted in "Up" or "Down" positions

• Mounting strap for outlet box included <u>Electrical</u>

- Ceramic medium base sockets
- Pre-wired

<u>Labeling</u>

• UL-CUL damp location listed



Specifications:

General

- Etched tulip shaped glass shades, 4" dia. x 5-1/4" T, 1-5/8" dia. center hole
- One 13 watt compact fluorescent lamp included
- Three 13 watt compact fluorescent lamps included
- Flat steel arms
- Brushed Nickel is plated
- Antique Bronze is hand painted
- Steel construction
- Energy Star Certified
- Companion chandelier, hall and foyer, pendant, and close to ceiling

<u>Mounting</u>

- Wall mounted
- Backplate dimensions:
 - o 4-1/2" W x 7-3/4" T x 3/4" deep
 - 7-3/4" W x 4-1/2" T x 3/4" deep
- Canopy covers a standard 4" hexagonal outlet box
- Can be mounted in "Up" or "Down" positions

• Mounting strap for outlet box included <u>Electrical</u>

- GU24 base sockets
- Pre-wired

<u>Labeling</u>



