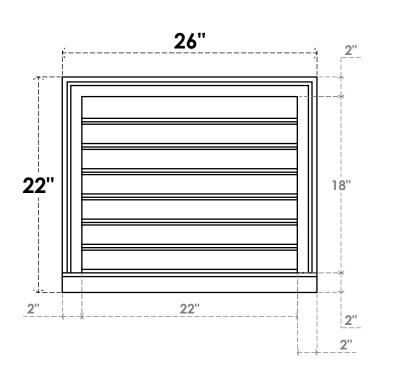
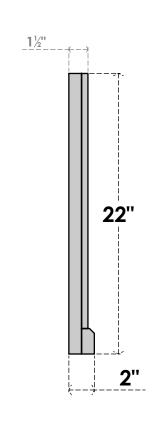
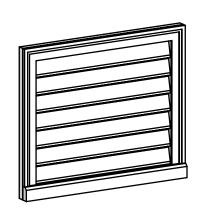


## GVPVE26X2203SF

26"W X 22"H RECTANGLE SURFACE MOUNT PVC GABLE VENT: FUNCTIONAL, W/ 2"W X 2"P **BRICKMOULD SILL FRAME** 







**VENTING AREA: 33 SQ IN** LOUVER HEIGHT: 2 5/8"

LOUVER QTY: 7

**FRONT** 

SIDE

1. INSTALLATION TO BE COMPLETED IN ACCORDANCE WITH MANUFACTURER'S SPECIFICATIONS. 2. DRAWING MAY NOT BE TO SCALE

2. DRAWING MAT NOT BE TO SCALE
3. THIS DRAWING IS INTENDED FOR DESIGN AND PLANNING PURPOSES ONLY.
4. ALL INFORMATION CONTAINED HEREIN WAS CURRENT AT THE TIME OF DEVELOPMENT BUT MUST BE REVIEWED AND APPROVED BY THE PRODUCT MANUFACTURER TO BE CONSIDERED ACCURATE.
5. ARCHITECTURAL GRADE PVC PRODUCTS ARE MADE FROM EXPANDED CELLULAR PVC AND COME NATURALLY WHITE BUT MAY BE

**PAINTED** 

EKENA MILLWORK 2300 WEST MAIN ST. CLARKSVILLE, TX 75426 TOLL FREE: 866-607-0453 WWW.EKENAMILLWORK.COM

Generated Date: 08/20/2022