## CUSTOMER DATA SHEET

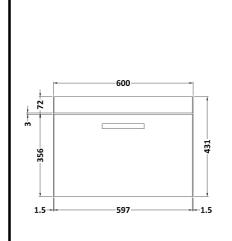
**DESCRIPTION:** 600 Wh Single Drawer Vanity With Worktop

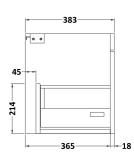


## **CUSTOMER DATA SHEET - FURNITURE**

DESCRIPTION: 600 Wall Hung Single Drawer Basin Unit







| PRODUCT DIMENSIONS                            |     |     |    |  |  |  |
|---|-----|-----|----|--|--|--|
| Height (mm) Width (mm) Depth (mm) Nett Wgt Kg |     |     |    |  |  |  |
| 430   | 600 | 383 | 16 |  |  |  |

| PACKAGING DATA                  |                            |  |  |  |  |
|---------------------------------|----------------------------|--|--|--|--|
| Box Colour Brown Cardboard Box  |                            |  |  |  |  |
| Box Qty                         | 1 Label Colour White Label |  |  |  |  |
| Label Size 100 x 50 Label Qty 2 |                            |  |  |  |  |

| PACKAGING DIMENSIONS                           |     |     |    |  |
|--|-----|-----|----|--|
| Height (mm) Width (mm) Depth (mm) Gross Wgt Kg |     |     |    |  |
| 450  | 620 | 405 | 16 |  |

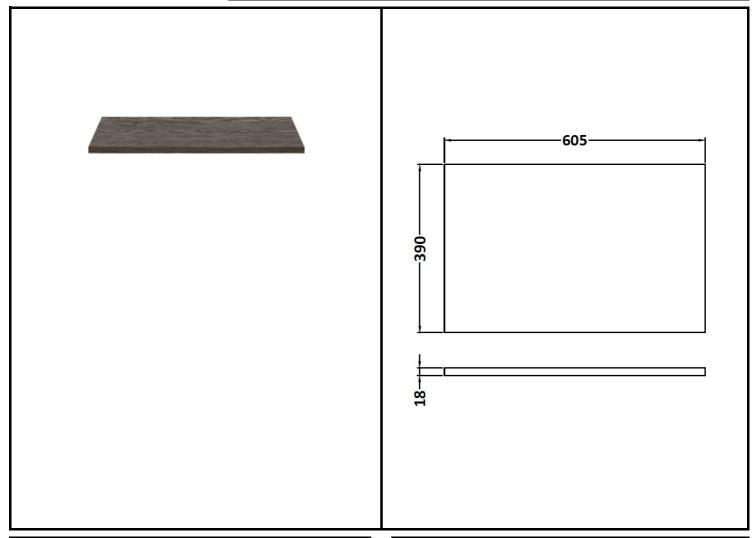
| OUTER BOX DIMENSIONS (If Applicable)           |  |  |  |  |  |  |
|--|--|--|--|--|--|--|
| Height (mm) Width (mm) Depth (mm) Gross Wgt Kg |  |  |  |  |  |  |
|  |  |  |  |  |  |  |

|                    | PRODUC                 |
|--------------------|------------------------|
| Country of Origin  | United Kingdom         |
| FittingInstruction | No                     |
| Constr'Method      | Cam & Wood Dowel       |
| Cabinet Finish     | MFC Textured Woodgrain |
| Cab Thickness (mm) | 18                     |
| DrawerIncluded     | Yes                    |
| No of Shelves      | 0                      |
| Hinge Inc'         | Not Applicable         |
| FixingsInc'        | Yes                    |
| Handle Inc'        | Yes, Supplied          |
| Handle Type        | Strap                  |

| DETAILS            |                           |       |    |     |  |
|--------------------|---------------------------|-------|----|-----|--|
| Certification      | FSC                       | Yes   | CE | N/A |  |
| Colour             | Grey Avola                |       |    |     |  |
| Constr' Type       | Rigid                     | Rigid |    |     |  |
| Fascia Finish      | MFC Textured Woodgrain    |       |    |     |  |
| Fas Thickness (mm) | 18                        |       |    |     |  |
| DrawerType         | 80mm High Metal Softclose |       |    |     |  |
| Hinge Type         | Not Applicable            |       |    |     |  |
| AdjustableLegs     | No, Not Required          |       |    |     |  |
| Handle Style       | Contemporary              |       |    |     |  |
| Waste Shroud       | Yes                       |       |    |     |  |
| ·                  |                           | •     |    |     |  |

## **CUSTOMER DATA SHEET - FURNITURE**

DESCRIPTION: 600 Worktop (605X390x18mm)



| PRODUCT DIMENSIONS                            |     |     |     |  |  |
|---|-----|-----|-----|--|--|
| Height (mm) Width (mm) Depth (mm) Nett Wgt Kg |     |     |     |  |  |
| 18  | 605 | 390 | 2.5 |  |  |

| PACKAGING DATA                  |                            |  |  |  |  |
|---------------------------------|----------------------------|--|--|--|--|
| Box Colour Brown Cardboard Box  |                            |  |  |  |  |
| Box Qty                         | 1 Label Colour White Label |  |  |  |  |
| Label Size 50 x 100 Label Qty 2 |                            |  |  |  |  |

| PACKAGING DIMENSIONS                           |     |     |   |  |  |
|--|-----|-----|---|--|--|
| Height (mm) Width (mm) Depth (mm) Gross Wgt Kg |     |     |   |  |  |
| 25   | 625 | 410 | 3 |  |  |

| OUTER BOX DIMENSIONS (If Applicable)           |  |  |  |  |  |
|--|--|--|--|--|--|
| Height (mm) Width (mm) Depth (mm) Gross Wgt Kg |  |  |  |  |  |
|  |  |  |  |  |  |

|                    | PRODU          | ICT [ |
|--------------------|----------------|-------|
| Country of Origin  | United Kingdom |       |
| FittingInstruction | No             |       |
| Constr'Method      | Not Applicable | ]     |
| Cabinet Finish     | Not Applicable | ]     |
| Cab Thickness (mm) |                |       |
| DrawerIncluded     | Not Applicable | ]     |
| No of Shelves      | Not Applicable |       |
| Hinge Inc'         | Not Applicable |       |
| FixingsInc'        | Yes            |       |
| Handle Inc'        | Not Applicable |       |
| Handle Type        | Not Applicable |       |

| DETAILS            |                        |         |    |     |
|--------------------|------------------------|---------|----|-----|
| Certification      | FSC                    | Yes     | CE | N/A |
| Colour             | Grey Avo               | ola     |    |     |
| Constr' Type       | Not App                | licable |    |     |
| Fascia Finish      | MFC Textured Woodgrain |         |    |     |
| Fas Thickness (mm) | 18                     |         |    |     |
| DrawerType         | Not Applicable         |         |    |     |
| Hinge Type         | Not Applicable         |         |    |     |
| AdjustableLegs     | Not Applicable         |         |    |     |
| Handle Style       | Not Applicable         |         |    |     |
| Waste Shroud       | Not Applicable         |         |    |     |
|                    |                        |         |    |     |