XOU24WDZGOA UNDERCOUNTER WINE COOLER DUAL ZONE GLASS OVERLAY







Height Adjusts to Accommodate: ADA Compliant Cabinetry European Cabinetry US Standard Cabinets 4" or 6" Toe Kick

Designed for use with a framed glass overlay door.

24" UNDERCOUNTER WINE COOLER with OVERLAY FRAME DOOR

The ALL PURPOSE UNIT. With soft closing, reversible articulated hinges the GOA units provide a perfectly integrated look whether you are installing under ADA or Standard height counters, using American or European style cabinetry, and can accommodate a 3, 4 or 6 inch toekick.

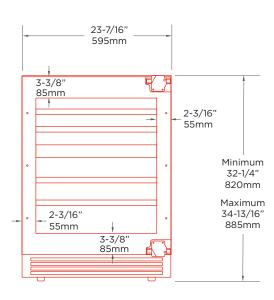
The XO GOA system is truly your all purpose undercounter solution.

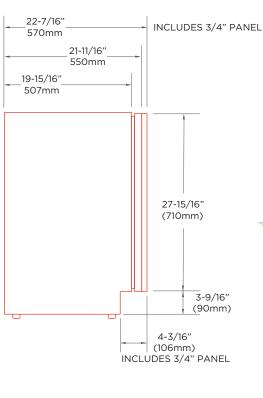
WORLD CLASS SERVICE | COMPREHENSIVE WARRANTIES OUR LASTING COMMITMENT TO YOU

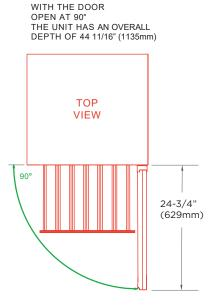


XOU24WDZGOA

24" DUAL ZONE WINE COOLER







FEATURES

FEATURES

CAPACITY Full extension smooth glide racks hold: (12) 750ml bottles upper section at 41° to 50° F

(21) 750ml bottles lower section at 50° to 64° F

Articulated hinges for seamless integration

Soft closing, field reversible door

Library quiet 39 dBA operation

Elegant tri-color interior illumination

True seamless cabinet integration

Intuative digital touch controls

 $6 \frac{1}{2}$ power cord with low profile 90° flat plug

Low E Glass blocks harmful UV light

Alarm Functions

Energy Saver and Sabbath Mode

SPECIFICATIONS

ELECTRICAL	120V 60HZ 4.35 AMP*
DIMENSIONS	H 32 1/4"min - 34 13/16" max W 23 7/16" D 21 11/16" (w/o finish panel)
ROUGH IN	H 32 1/2" min W 24" D 24"
REFRIGERANT	R600A

OPTIONAL ACCESSORIES

SS Door Panel for ADA Installs (includes 2 different style handles) P/N: XOU24ADASG



Video on YouTube CLICK ON THE IMAGE



XO is exclusively distributed by EASTERN MARKETING CORP. 24 Eisenhower Parkway Roseland, NJ 07068

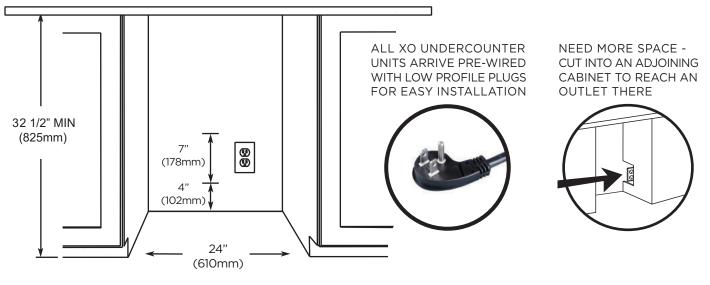


xoappliance.com | 800.966.8300

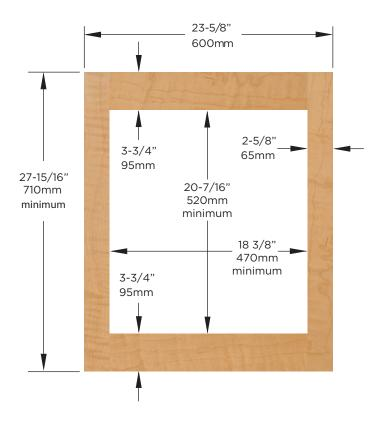
XOU24WDZGOA

ADA INSTALLS

ROUGH IN DIMENSIONS



OVERLAY FRAME DIMENSIONS



To conceal door completely observe the frame dimensions as minimums.

You can extend panel height but the gap between the bottom of the door and the floor must be at least 3" for ventilation.

To reduce possibility of warping overlay frame should be finished on all sides.

90° Door Swing Clearance

WHEN INSTALLING WITH THE HINGE SIDE NEXT TO A WALL -LEAVE ADEQUATE SPACE FOR CABINET HANDLES

DOOR MUST BE ABLE TO OPEN A MINIMUM OF 90°.



xoappliance.com | 800.966.8300

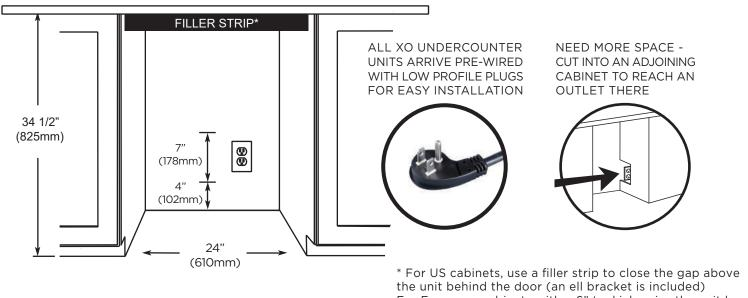
The door stop is set at 110 $^\circ$ but can be reset to 90 $^\circ$ or 140 $^\circ.$

IF THE DOOR CANNOT OPEN FULLY YOU CANNOT EXTEND THE RACKS.

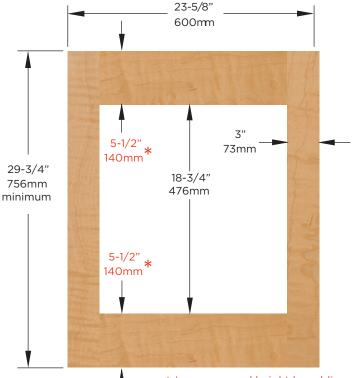
XOU24WDZGOA

FULL HEIGHT

ROUGH IN DIMENSIONS



OVERLAY FRAME DIMENSIONS



Increase panel height by adding half the increase to both top and bottom. EX: for a 30" panel, Increase 5-1/2" to 5-5/8"



xoappliance.com | 800.966.8300

For European cabinets with a 6" toekick, raise the unit by 2" using the leveling legs and install a custom plinth leaving an open space for ventilation (consult manual)

To conceal door completely observe the frame dimensions as minimums.

You can change panel height but the gap between the bottom of the door and the floor must be at least 3" for ventilation.

To reduce possibility of warping overlay frame should be finished on all sides.

MAI

\90° Door Swing

Clearance

Gap

WHEN INSTALLING WITH THE HINGE SIDE NEXT TO A WALL -LEAVE ADEQUATE SPACE FOR CABINET HANDLES

DOOR MUST BE ABLE TO OPEN A MINIMUM OF 90°.

The door stop is set at 110 $^\circ$ but can be reset to 90 $^\circ$ or 140 $^\circ.$

IF THE DOOR CANNOT OPEN FULLY YOU CANNOT EXTEND THE RACKS.