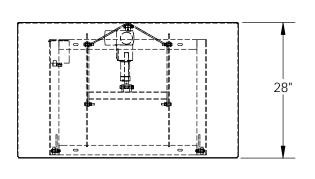
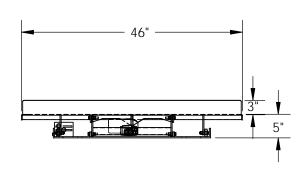
APPROX WEIGHT: 119.44 lbs.

DOES NOT INCLUDE WEIGHT OF POWER OR PACKAGING!!!

*** ANY ADDITIONS, DELETIONS, OR OMISSIONS MUST BE CORRECTED ON THIS DRAWING AS THIS DRAWING WILL BE CONSIDERED ALL INCLUSIVE ***
ALL GRAPHICS PROVIDED ARE FOR REFERENCE ONLY. IF CERTAIN DIMENSIONS ARE CRITICAL PLEASE VERIFY THOSE DIMENSIONS WITH YOUR SALESPERSON





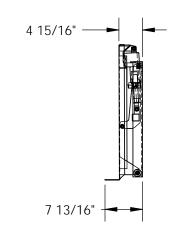
STANDARD FEATURES

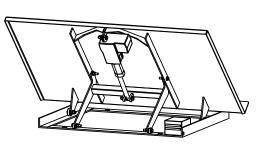
MODEL NUMBER IS BTT-5-46
MAX. CAPACITY IS 500 LBS.
PLATFORM WIDTH IS 28"
PLATFORM LENGTH IS 46"
PLATFORM HEIGHT IS 5"
PLATFORM LIP IS 3"
DEGREES OF TILT: 0° TO 45°
LINEAR ACTUATED
PUSH BUTTON HAND PENDANT
CONTROL
115V SINGLE PHASE STANDARD

SPECIAL FEATURES

NONE

DIMENSION TOLERANCE ± 1/4"





SHOW IN THE UPRIGHT POSITION AT 45°

A P P R O	I, THE UNDERSIGNED, AGREE THAT THE PRODUCT AS REPRESENTED SATISFIES DESIGN AND DIMENSION REQUIREMENTS. I ALSO ACKNOWLEDGE MY DUTY TO CONFIRM PRODUCT AND INSTALLATION COMPLIANCE WITH ALL APPLICABLE FEDERAL, STATE AND LOCAL REGULATIONS AND STANDARDS. ALL SPECIAL UNITS ARE NON-RETURNABLE [] As drawn [] As marked
V A	Signed:Date:
L	LEAD TIME WILL START UPON RECEIPT

	OF SIGNED APPROVAL DRAWING					
	BUTOR'S NAME:	P.O.# X				
_	estil manufac	W.O.# X				
DRAV	VN BY: DEY	DATE: 7/ 0	6/10	SALES: X		
REFER	RENCE: X		SCALE: 1:20			
QUOI	TED LEAD TIME: X	QUOTE # X	•	03-007-007		