# Sport Air™ SET-UP INSTRUCTIONS

Thank you for your recent purchase. Please register your product online today at www.boydsleep.com/register

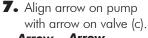
Please read all instructions for Sport Air $^{\text{M}}$  and **EXPRESS PUMP** $^{\text{B}}$  prior to inflation. This air mattress should be at room temperature before inflating or possible air leaks may occur.

- **1.** Carefully unpack contents of carton.
- **2.** Remove **Sport Air**<sup>™</sup> from its convenient duffel bag.
- 3. Place mattress in unobstructed area free of sharp objects and unfold.


**NOTE:** Read separate **EXPRESS PUMP**® instructions prior to operation.

- **4.** Unscrew cap covering **Sport** Air<sup>™</sup>'s inflate/deflate valve.
- **5.** Plug pump into a grounded 120 volt AC electrical outlet (a).









**8.** Push **EXPRESS PUMP**<sup>®</sup> firmly into valve (d). Do not force. Twist pump to lock into place (e). Turn on switch to begin inflating (f).








- **9.** Inflate **Sport Air**<sup>™</sup> until firm. To avoid stretching or bulging do not overinflate.
- 10. To achieve desired firmness level, lie on the Sport Air™ and depress patented spring loaded valve to gradually release air (g). If too much air escapes, simply reinflate with pump.
- 11. Your Sport Air™ is now ready to use.

  Replace valve cover and make up bed with deep pocket sheets and bedding.



## TO DEFLATE AND STORE

- 1. Unscrew cap covering the inflate/deflate valve.
- **2.** Plug **EXPRESS PUMP**® into a grounded 120 volt AC electrical outlet (a).
- **3.** Locate **EXPRESS PUMP®** deflate port (h).
- 4. Align arrow on pump with arrow on valve (c).
- **5.** Push **EXPRESS PUMP**® firmly into valve (i). Do not force. Twist pump to lock into place (e). Turn on switch to begin deflating (f).
- 6. When mattress is completely deflated turn pump off and twist pump to unlock and remove. The Sport Air™ is now ready for storage.





**WARNING: EXPRESS PUMP®** will burn out if left in "on" position after mattress is deflated. Monitor deflation progress. DO NOT LEAVE PUMP UNATTENDED.

7. Roll and place Sport Air™in convenient duffel bag.

Thank you for purchasing the Sport Air™. To help us serve you best, please take a moment to complete the information below. Cut on dotted line and mail this important card to validate your warranty registration.

	Please print			
Mr. Mrs. Ms. Miss First		M.I	Last	
Address				
		( )	-	
email		_	Cell Phone	
Name of store where purchased:		D	Tate of purchase: // / Month/Day/Yea	
Please indicate size(s) of Sport Air purchased:	Queen	Double	Twin	
1. Check the 3 most important reasons influencing your purchase of the Sport Air				
Product packaging  A product feature  Purpose and style  Convenience  Quality and durability  Warranty and  Newspaper of	ment Ivertisement advertisement	Rece	experience ived as gift mmendation of family/friend mmendation of salesperson e for price	
2. Check the reason you purchased <b>Sport</b> Air	☐ Gift ☐ Travel	School Health	Comfort Vacation Convenience Other	
3. Who will use the Sport Air as an extra bed?	Guests	Children	Yourself	
4. How often will you or someone else use the Spe	ort Air?	Daily 🔲	Weekly 🔲 Monthly 🔲 Other	
5. Do you intend to use the Sport Air to replace y	our own curre	nt sleep surfac	æ?* ☐ Yes ☐ No	
6. What is your present income level? under \$	•	<b>]</b> \$15,000-\$2 <b>]</b> \$75,000-\$1	5,000  \$25,000-\$50,000 00,000  over \$100,000	
*This bed is warranted as a temporary sleep surface. Plea	ise refer to oppo	site side under S	Sport Air "USES".	

## LIMITED 1 YEAR WARRANTY

Sport  $Air^{\mathbb{T}}$  warrants to the original purchaser only when the Sport  $Air^{\mathbb{T}}$  is used for normal indoor temporary sleeping purposes, that the mattress will be fully guaranteed against defects in material and workmanship for a period of 3 months from the date of purchase, provided further that the Sport  $Air^{\mathbb{T}}$  has been operated and cared for according to the provided instructions and uses. Warranty does not cover punctures caused by misuse.

If defect occurs in months 4 - 12 from the original purchase date the manufacturer will offer a credit of 50% of the current manufacturer's Suggested Retail Price for any mattress/component that has a manufacturer's defect. This credit is to be applied towards the purchase of a replacement Sport Air™ mattress. Shipping and handling charges to ship the replacement mattress/component are the responsibility of the consumer.

The **EXPRESS PUMP**® will be guaranteed to the original purchaser against defects in materials and workmanship for a period of 90 days from the date of purchase provided that the pump has been operated according to the provided instructions.

Our obligation under this warranty shall be limited to the repair or exchange of any part which may prove defective under the conditions and during the periods described above.

This warranty shall not apply if upon inspection we find:

- 1. Any product or part has been damaged by alteration.
- Any product or part has been subject to accident, misuse, abuse or has been operated contrary to the provided instructions or uses.

To submit a request for warranty replacement go to **www.expressbedshelp.com** and follow the detailed instructions on how to process a warranty claim.

This is the entire exclusive express limited warranty. The manufacturer neither makes nor is responsible for any other warranties, either expressed or implied, including those of retailing dealers. Any and all liability for breech of warranty, as well as damages for incidental, special or consequential losses are expressly denied.

	Affix
	postage here.
	here.
·	

Sport Air<sup>™</sup>
2440 Adie Road
St. Louis, MO 63043

## CARE AND MAINTENANCE

Mattresses are constructed of heavy duty vinyl designed for optimum comfort when used at normal household temperatures.

#### **WARNING:**

Avoid extreme cold, as vinyl will become brittle. Do not overinflate. Do not use high pressure or compressed air inflation systems.

Avoid sharp objects. Do not use hair dryer to inflate.

### **WARNING: FLAMMABLE**

VINYL IS FLAMMABLE. Do not locate bed near fire, fireplace or any other heat source, such as a space heater. Avoid placing bed over a heat emitting floor vent.

PVC, the material used to make air mattresses, will naturally stretch and expand during use. After being inflated for several hours and/or having been slept on, the air mattress may loose some of its initial firmness and feel softer because the PVC has naturally expanded. This expansion is normal and not the result of a leak. To regain your desired firmness level, add air to the mattress using the pump that was provided with the mattress.

Clean only with mild soap and water. Harsh cleaners can damage materials. Use repair kit to patch any holes, tears or punctures. Store at room temperature only AFTER cleaned and dried. Do not store outdoors or in a garage.

### USES

Use the **Sport Air**<sup> $^{\text{TM}}$ </sup> any time an extra temporary sleep surface is needed. The **Sport Air**<sup> $^{\text{TM}}$ </sup> is intended for normal indoor use only. The **Sport Air**<sup> $^{\text{TM}}$ </sup> is not intended to be used in place of your present everyday sleep surface.



## WARNING

## **Risk of Suffocation**

- Infants have suffocated on inflatable mattresses. Never place an infant 15 months and younger to sleep on an inflatable mattress.
- When used by children over 15 months old:
  - Provide at least a shoulder width space between mattress and walls, dressers or other vertical objects to avoid entrapment.
  - Always keep mattress fully inflated when in use.

See instructions for additional warnings.