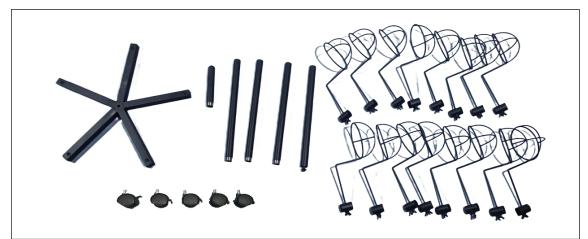

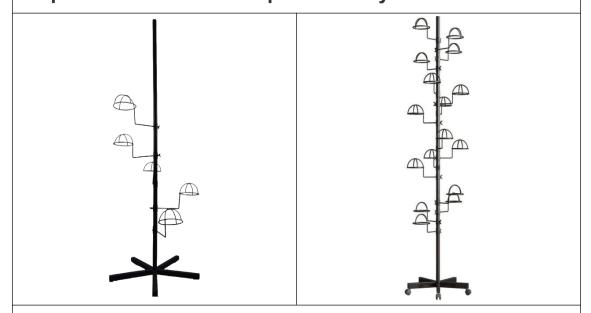
Installation Instructions



Step1: Check if all accessories are complete, Lock 5 wheels onto the base



Step2: Connect the main poles one by one



Step4: Install the hat rack one by one, installation is complete