BUTLER

SPECIALTY COMPANY 8200 SOUTH CHICAGO AVE., CHICAGO, IL 60617

PACKAGED

(A) 1- 1pc

(D) 4- O^{1}_{4} "X1- $^{1}_{2}$ " ALLEN BOLTS 1pc

(B) 2- - 1pc

(E) 5- ω \emptyset^{l}_{A} " X^{l}_{A} " allen bolts 2p

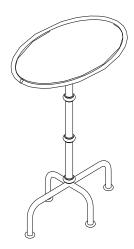
(C) 3- 1pc

(F) 6- • Ø'/4" LOCK WASHER 1pc

(G) 7- \otimes $\emptyset^l \angle$ "X16mmFLAT WASHER 1pc

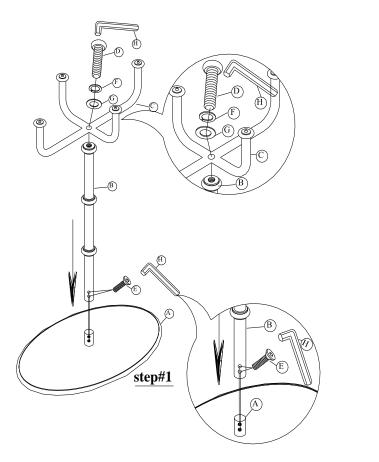
(H) 8- \longrightarrow 4MM ALLEN WRENCH 1p

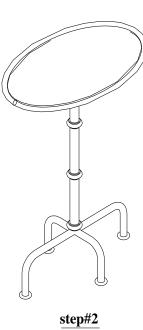
Assembly Instructions Style Number4002025



Read all instructions before starting assembly.

Step#1 Remove all the contents from the package checking that all of the components listed in "Packaged" are included. Prepare a flat, protected work surface where the product can be assembled.





(*)Caution: DO NOT OVERTIGHTEN.

In any correspondence regarding this product, please include the complete Butler identification number located on the underside of the product.

We hope this Pedestal Table will be a useful and decorative addition to your home for years to come.

Copyright Butler Specialty Company,04/08