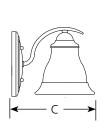
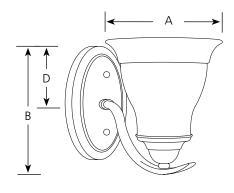
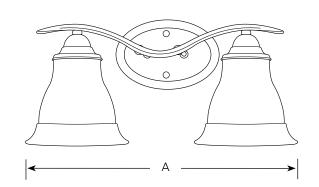
Incandescent Bath & Vanity

Finish

Catalog No.	Brushed Nickel	Polished Brass	Polished Chrome	Antique Bronze	Cobble- stone	Dimensions (Inches)				
						Lamping	<u>A</u>	<u>B</u>	<u>C</u>	<u>D</u>
						1 (m) 100w	6-1/2	7-1/2	9	3-1/2
						2 (m) 100w	17-1/4	8-1/8	7-3/8	5-3/4
						3 (m) 100w	24	8-1/8	7-3/8	5-3/4
						4 (m) 100w	33-1/4	8-1/8	7-3/8	5-3/4







Specifications:

General

- Etched glass shades with slight banding, 6-1/2" dia. x 5-1/2" T, 1-5/8" dia. center hole
- Oval tubing with pinched ends
- Brushed Nickel, Polished Brass and Polished Chrome finishes are plated
- Antique Bronze and Cobblestone are hand painted
- Steel construction
- Companion chandelier, hall and foyer, pendant, close to ceiling, and wall bracket units

Mounting

- Wall mounted
- Oval backplates
 - 4-3/4" W x 7-1/2"T x1-1/8" deep
 - o 4" W x 7" T x 1-1/8" deep
- Canopy covers a standard 4" hexagonal outlet box
- Mounting strap for outlet box included Electrical
 - Ceramic medium based sockets
 - Pre-wired

Labeling

• UL-CUL damp location listed