Assembly Instructions

TOMMY - HILFIGER HOME

Sectional Sofa

Thank you for purchasing a piece of furniture from Tommy Hilfiger.

Tommy Hilfiger is one of the world's leading designer lifestyle brands and is internationally recognized for celebrating the essence of classic American cool style, featuring preppy with a twist designs.

Introduced in 1985, Tommy Hilfiger has achieved strong global brand awareness and recognition and it occupies a unique position as a premium brand offering quality apparel, accessories and lifestyle products.

Your home is where you express your true style, welcome home.



Information

FAILURE TO FOLLOW THESE WARNINGS WHEN IN USE COULD RESULT IN INJURY

- Do not stand on the item or use as a step ladder.
- Do not use this item unless all bolts and screws are firmly secured.
- Check all bolts and screws every 90 days. Tighten if any are loose.
- Please lift up then move. Pushing over or dragging this product can result in an injury or cause damage to the floor and furniture piece.

CUSTOMER SERVICE

Our primary objective is to provide fast, friendly customer service to all of our customers. We are here to help if you have any questions, comments, or are in need of warranty replacement parts.

Please call us toll free at: I-855-372-2315 (U.S.)

Monday - Friday 6:00am - 5:00pm P.S.T.

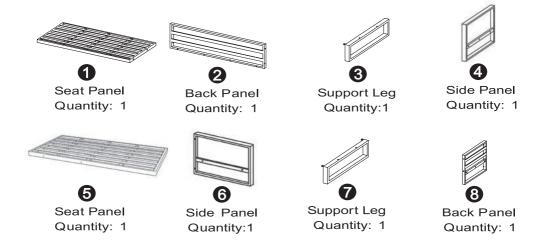
0-800-051-6775 (U.K.)

Monday - Friday 2:00pm - I:00am U.K. Time

Or visit our website:

www.truecustomersupport.com

Part List





Seat Cushion Quantity:2



Cushion Cover Quantity:2



Back Cushion Quantity: 3



Pillow Quantity: 3





Bolt M6X20mm Quantity: 2





Bolt M6X40mm Quantity:25



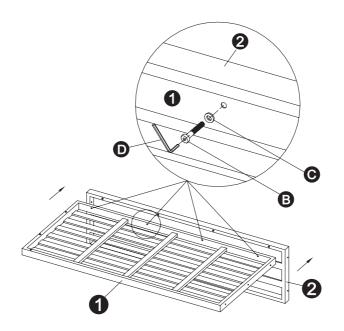


Washer Quantity:27

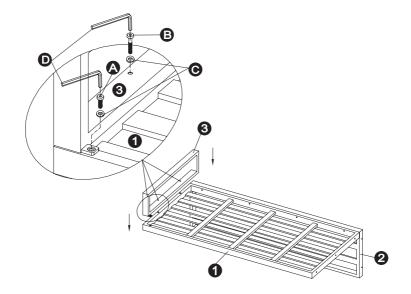


Allen Wrench Quantity:11

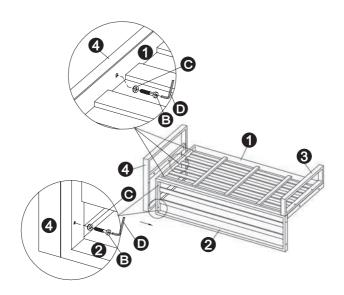
Attach Seat Panel (I) to Back Panel (2) by using M6X40mm bolt
 (B) with Washer (C), and fasten with Allen Wrench (D).



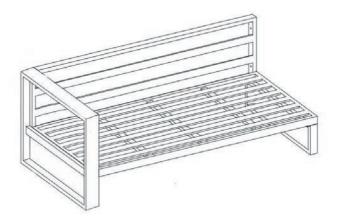
2. Attach Support Leg (3) to Assembled Parts (1) and (2) by using M6X20mm bolt (A) and M6X40mm bolt (B) with Washer (C), and fasten with Allen Wrench (D).



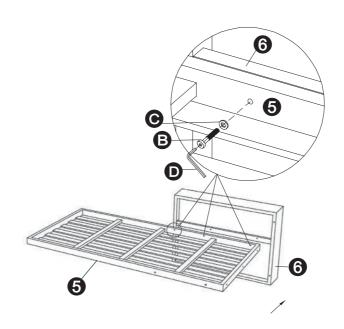
- 3. I. Attach Side Panel (4) to Assembled Parts (1) and (2) by using M6X40mm bolt (B) with Washer (C).
 - 2. Attach Side Panel (4) to Back Panel (2) by using M6X40mm bolt (B) with Washer (C).
 - 3. Fasten all bolts with Allen Wrench (D).



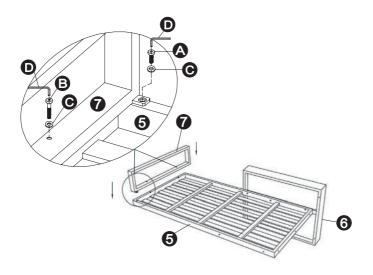
4. Ensure all bolt connections are fully tightened.



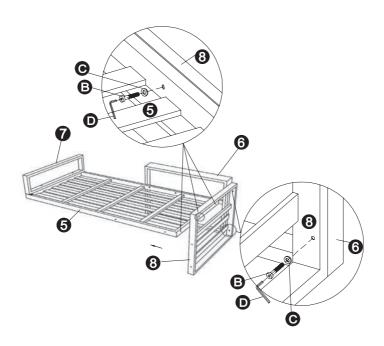
Attach Seat Parts (5) to Side Panel (6) by using M6X40mm bolt (B) with bolt Washer (C), and fasten with Allen Wrench (D).



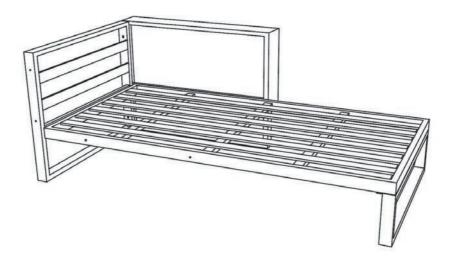
6. Attach Support Leg (7) to Seat Panel (5) by using M6X20mm bolt (A) and M6X40mm bolt (B) with Washer (C), and fasten all bolts with Allen Wrench (D).



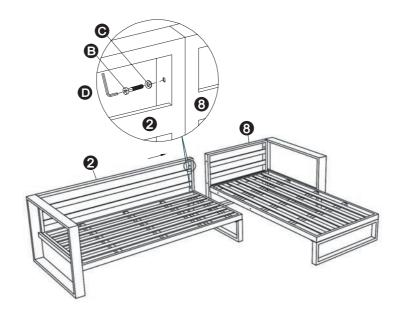
- 7. I. Attach Back Panel (8) to Seat Panel (5) and Side Panel (6) by using M6X40mm bolt (B) with Washer (C).
 - 2. Attach Back Panel (8) to Side Panel (6) by using M6X40mm bolt (B) with Washer (C).
 - 3. Fasten all bolts with Allen Wrench (D).



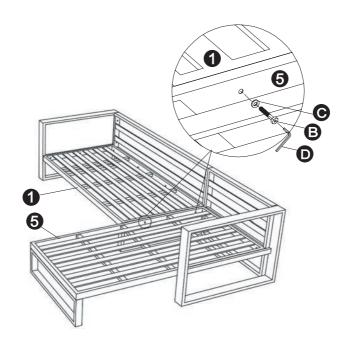
Ensure all bolt connections are fully tightened.




9. Attach Back Panel (2) to Back Panel (8) by using M6X40mm bolt (B) with Washer (C), and fasten with Allen Wrench (D).



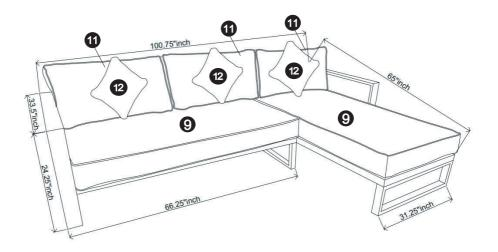
Attach Seat Panel (5) to Seat Panel (1) by using M6X40mm bolt (B) with Washer (C), and fasten with Allen Wrench (D).



Open the vacuum packed Seat Cushion (9) by carefully cutting the bags with a pair of scissors. Insert the Seat Cushion (9) into the Seat Cover (10). Ensure the Cushion Cover completely covers the filler as image (2.) When closing the zipper ensure as image (3.) the cushion is compressed, this will allow the zipper to close with ease. Fluff all cushions and pillows to allow them to expand.



Product Dimension



Ensure all bolt connections are fully tightened.

Limited Warranty

The manufacturers products are warranted against defects in material and workmanship while owned by the "Original Purchaser". The term "Original Purchaser" is defined as that party or entity which purchases this manufacturers furniture from an authorized retailer as shown by the original sales receipt. This warranty does not apply to "as is" or previously owned products.

The manufacturer warrants its products to be free from defects in materials and workmanship (normal wear and tear, fading and stretching excepted), for one year from the date of purchase, except as provided below under the limited warranty. The exceptions or exclusions to this warranty are as follows:

- I. Any warranty claim that is submitted after the limited warranty period, or without proper proof of purchase will not include the cost of parts, labor, or delivery.
- 2. This warranty shall not apply to the manufacturers products which have been subjected to misuse, neglect, alteration, modification, or attachments, either caused by the original purchaser, shipping, storage, accident, fire, flood, or acts of God.

In the event of a defect in material or workmanship covered by this warranty, the manufacturer will repair or replace, at their discretion, without charge the warranted parts within a reasonable amount of time. We reserve the right to require damaged parts to be returned to us upon request. Natural markings such as scars, brands, grain variations, wrinkles, color variations, etc. will be considered normal characteristics and not construed as defects.

For claims or questions concerning this warranty, please contact customer service department on the web at www.truecustomersupport.com. Be prepared to provide your name, address, daytime phone number, the model and purchase order number of the product, date of purchase, and the website where it was purchased. The manufacturer requires that the original sales receipt be submitted with all requests to confirm that you are the original purchaser according to our written warranty.

This warranty gives you specific rights, and you may also have other rights, which vary from state to state (or country to country). All warranties are limited to the original purchaser for normal use. Should you prefer to speak with a service representative, you may call toll free: I-855-372-2315 (U.S.) or 0-800-05I-6775 (U.K.).

TOMMY - HILFIGER