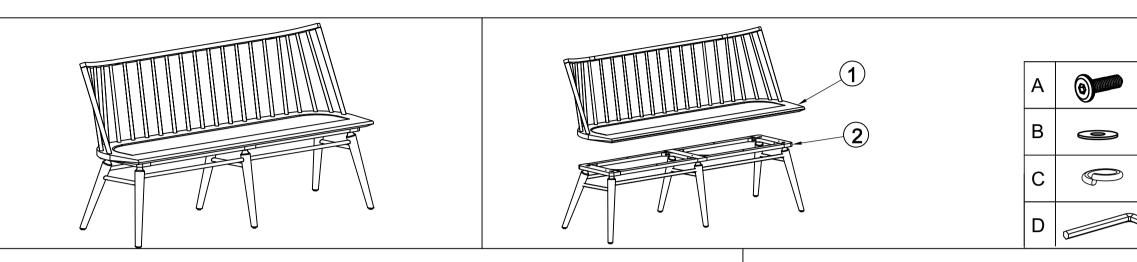
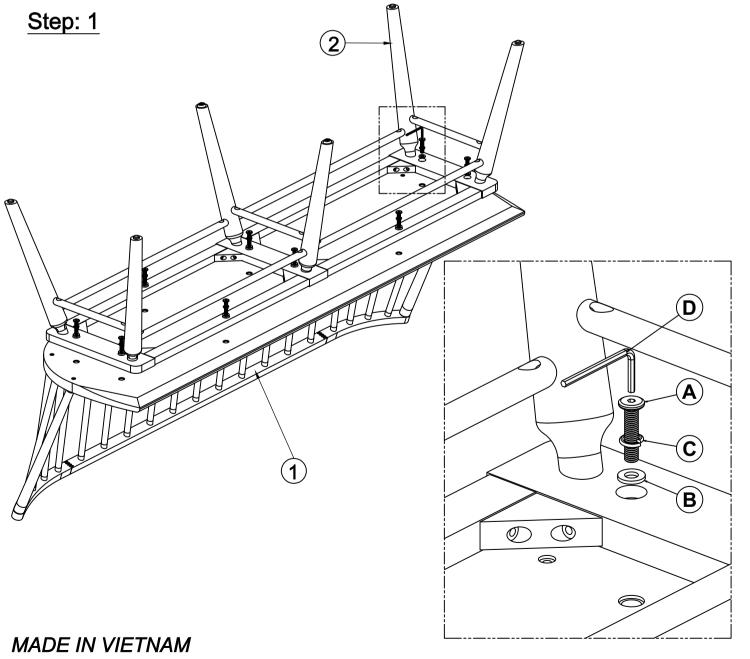
## ASSEMBLY INSTRUCTION MODEL: DINING BENCH





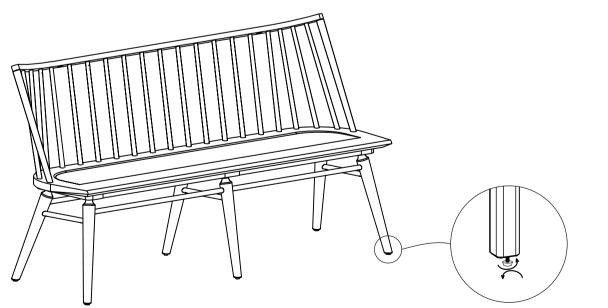
## **Adjusting Floor Levelers**

Your furniture has been expertly crafted and pre-adjusted by professionals. However, slight shifts can occur during transportation. If you notice that the doors are not perfectly aligned or the furniture wobbles, a quick adjustment can help ensure stability and a seamless look.

## Adjust the Floor Levelers

Check for Stability – Place the furniture in its final position on a level surface. If it wobbles or doesn't sit evenly, the floor levelers need adjusting.
Locate the Levelers – These are small adjustable feet found at the bottom corners of your furniture.

Adjust as Needed – Using your hand or a wrench, turn the levelers clockwise to raise or counterclockwise to lower the furniture. Make small adjustments and check stability after each turn.



HARDWARE LIST		
Bolts	M8x35	10
Flat washer	8mm	10
Spring washer	8mm	10
Allen key	K4	1

ADJUST LEVERLER

Page:1/1