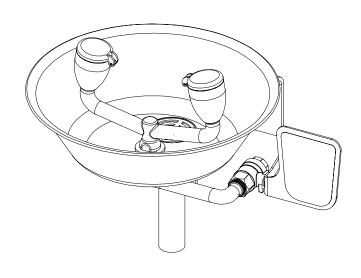
### **SE-580**

# **SPEAKMAN®**

### Wall Mounted Round Eyewash Bowl

**SPECIFICATION** 



#### **FEATURES:**

- (2) aerated yellow plastic spray outlets
- ABS plastic bowl
- ½ in. NPT female brass, chrome-plated valve
- Stainless steel push handle activator
- ½ in. NPT female inlet
- 3.18 gpm @ 30 psi
- Integral basin drain with 1/2 in. NHT fitting
- Universal emergency sign included

#### **COMPLIANCE:**

• Certified to ANSI/ISEA Z358.1

#### **OPTIONS:**

ADD SUFFIX TO MODEL #

Freeze protection valve
Hand/foot operation
SE-920 hand held drench hose
In-line strainer for 1/2 in. IPS piping
P-Trap
Scald protection valve
½ in. stainless steel ball valve

#### **WARRANTY:**

• 3 year limited

SEE REVERSE FOR ROUGH-IN DIMENSIONS

THIS SPACE FOR ARCHITECT/ENGINEER APPROVAL.

### **SPEAKMAN®**

400 ANCHOR MILL ROAD | NEW CASTLE, DE 19720 P: 800-537-2107 | F: 800-977-2747 W W W . S P E A K M A N C O M P A N Y . C O M

**REVISION DATE: SEPTEMBER 2014** 

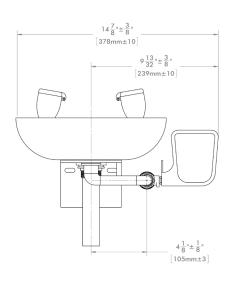


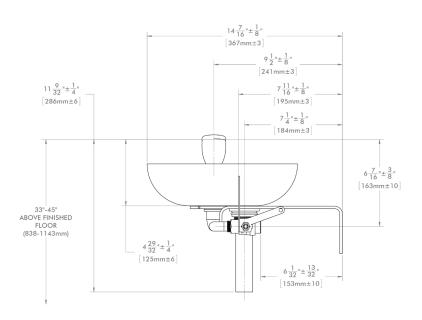
Management Systems Registered to ISO 9001

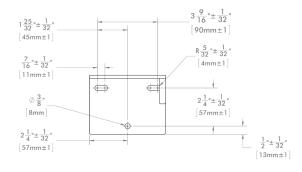
## **SPEAKMAN®**

### Wall Mounted Round Eyewash Bowl SE-580

#### **SPECIFICATION**







NOTE: 1. All dimensions are in inches (millimeters) unless otherwise specified and are subject to change without notice.

THIS SPACE FOR ARCHITECT/ENGINEER APPROVAL.

### **SPEAKMAN®**

400 ANCHOR MILL ROAD | NEW CASTLE, DE 19720 P: 800-537-2107 | F: 800-977-2747 W W W . S P E A K M A N C O M P A N Y . C O M

REVISION DATE: SEPTEMBER 2014



Management Systems Registered to ISO 9001