PlushAireTM SET-UP INSTRUCTIONS

Please read all instructions for PlushAireTM and **EXPRESS PUMP**[®] prior to inflation. This air mattress should be at room temperature before inflating or possible air leaks may occur

- **1** Carefully unpack contents of carton.
- **2.** Remove **PlushAire**[™] from its convenient duffel bag.
- **3.** Place mattress in unobstructed area free of sharp objects and unfold.

NOTE: Read separate **EXPRESS PUMP**[®] instructions prior to operation.


PUMP® inflate port

6. Locate **EXPRESS**

- **4.** Unscrew cap covering **PlushAire**'s[™] inflate/deflate valve.
- Plug pump into a grounded 120 volt AC electrical outlet (a).








7. Align arrow on pump


with arrow on valve (c).

8. Push **EXPRESS PUMP**[®] firmly into valve (d). Do not force. Twist pump to lock into place (e). Turn on switch to begin inflating (f).





- **9.** Inflate **PlushAire**[™] until firm. To avoid stretching or bulging do not overinflate.
- 10. To achieve desired firmness level, lie on the PlushAire[™] and depress patented spring loaded valve to gradually release air (g). If too much air escapes, simply reinflate with pump.
- Your PlushAire[™] is now ready to use. Replace valve cover and make up bed with bedding of your choice.



TO DEFLATE AND STORE

- **1**. Unscrew cap covering the inflate/deflate valve.
- **2.** Plug **EXPRESS PUMP**[®] into a grounded 120 volt AC electrical outlet (a).
- **3.** Locate **EXPRESS PUMP**[®] deflate port (h).
- **4.** Align arrow on pump with arrow on valve (c).
- **5.** Push **EXPRESS PUMP**[®] firmly into valve (i). Do not force. Twist pump to lock into place (e). Turn on switch to begin deflating (f).
- 6. When mattress is completely deflated turn pump off and twist pump to unlock and remove. The PlushAire[™] is now ready for storage.





WARNING: *Express Pump*[®] will burn out if left in "on" position after mattress is deflated. Monitor deflation progress. DO NOT LEAVE PUMP UNATTENDED.

7. Roll and place PlushAire[™] in convenient duffel bag.

Thank you for purchasing the PlushAire™. To help us serve you best, please take a moment to complete the information below. Cut on dotted line and mail this important card to validate your warranty registration.

	Please print		
Mr. 🗋 Mrs. 🗋 Ms. 🗋 Miss 🗋 🔄	First		Last
	Address		
		()	-
email			Cell Phone
Name of store where purchased:		I	Date of purchase: /// Month/Dav/Year
Please indicate size(s) of PlushAire™	purchased: 🔲 Queen	🗋 Double	Twin
1. Check the 3 most important reasor	ns influencing your purchas	e of the Plus	hAire™
A product feature	Warranty and service TV Advertisement Magazine advertisement Newspaper advertisement In-store display	Rec Rec Rec Rec Rec	r experience eived as gift ommendation of family/friend ommendation of salesperson ue for price
2. Check the reason you purchased P	lushAire™ 🔲 Gift □ Travel	🔲 School 🗋 Health	Comfort Vacation
3. Who will use the PlushAire™ as a	n extra bed? 🔲 Guests	Childre 🗋	n 🔲 Yourself
4. How often will you or someone else	e use the PlushAire™? [Daily	Weekly 🗋 Monthly 🗋 Other
5. Do you intend to use the PlushAire	to replace your own cu	rrent sleep su	rface?* 🗋 Yes 🗋 No
6. What is your present income level?		\$15,000-\$ \$75,000-\$	25,000 \$25,000-\$50,000 100,000 over \$100,000
*This bed is warranted as a temporary slee	p surface. Please refer to oppo	site side under	PlushAire [™] "USES".

LIMITED 1 YEAR WARRANTY

Plush Aire™ warrants to the original purchaser only when the Plush Aire™ is used for normal indoor temporary sleeping purposes, that the mattress will be fully guaranteed against defects in material and workmanship for a period of 3 months from the date of purchase, provided further that the Plush Aire™has been operated and cared for according to the provided instructions and uses. Warranty does not cover punctures caused by misuse.

If defect occurs in months 4 - 12 from the original purchase date the manufacturer will offer a credit of 50% of the current manufacturer's Suggested Retail Price for any mattress/component that has a manufacturer's defect. This credit is to be applied towards the purchase of a replacement Plush Aire* mattress. Shipping and handling charges to ship the replacement mattress/component are the responsibility of the consumer.

The **EXPRESS PUMP**[®] will be guaranteed to the original purchaser against defects in materials and workmanship for a period of 90 days from the date of purchase provided that the pump has been operated according to the provided instructions.

Our obligation under this warranty shall be limited to the repair or exchange of any part which may prove defective under the conditions and during the periods described above.

- This warranty shall not apply if upon inspection we find: 1. Any product or part has been damaged by alteration.

 - 2. Any product or part has been subject to accident, misuse, abuse or has been operated contrary to the provided instructions or uses.

To submit a request for warranty replacement go to **www.expressbedshelp.com** and follow the detailed instructions on how to process a warranty claim.

This is the entire exclusive express limited warranty. The manufacturer neither makes nor is responsible for any other warranties, either expressed or implied, including those of retailing dealers. Any and all liability for breech of warranty, as well as damages for incidental, special or consequential losses are expressly denied.

This warranty applies only to product(s) purchased from an authorized retailer.

 Affix postage here.

PlushAire[™]

2440 Adie Road St. Louis, MO 63043

CARE AND MAINTENANCE

Mattresses are constructed of heavy duty vinyl designed for optimum comfort when used at normal household temperatures.

WARNING:

Avoid extreme cold, as vinyl will become brittle. Do not overinflate. Do not use high pressure or compressed air inflation systems. Avoid sharp objects. Do not use hair dryer to inflate.

WARNING: FLAMMABLE

VINYL IS FLAMMABLE. Do not locate bed near fire, fireplace or any other heat source, such as a space heater. Avoid placing bed over a heat emitting floor vent.

PVC, the material used to make air mattresses, will naturally stretch and expand during use. After being inflated for several hours and/or having been slept on, the air mattress may loose some of its initial firmness and feel softer because the PVC has naturally expanded. This expansion is normal and not the result of a leak. To regain your desired firmness level, add air to the mattress using the pump that was provided with the mattress.

Clean only with mild soap and water. Harsh cleaners can damage materials. Use repair kit to patch any holes, tears or punctures. Store at room temperature only AFTER cleaned and dried. Do not store outdoors or in a garage.

USES

Use the **Plush Aire** any time an extra temporary sleep surface is needed. The Plush Aire is intended for normal indoor use only. The Plush Aire is not intended to be used in place of your present everyday sleep surface.



WARNING Risk of Suffocation Infants have suffocated on inflatable mattresses. Never place

- an infant 15 months and younger to sleep on an inflatable mattress.
- When used by children over 15 months old :
- Provide at least a shoulder width space between mattress and walls, dressers or other vertical objects to avoid entrapment.
- Always keep mattress fully inflated when in use.

See instructions for additional warnings.