Home Furniture

Side Table

Thank you very much for your purchase.

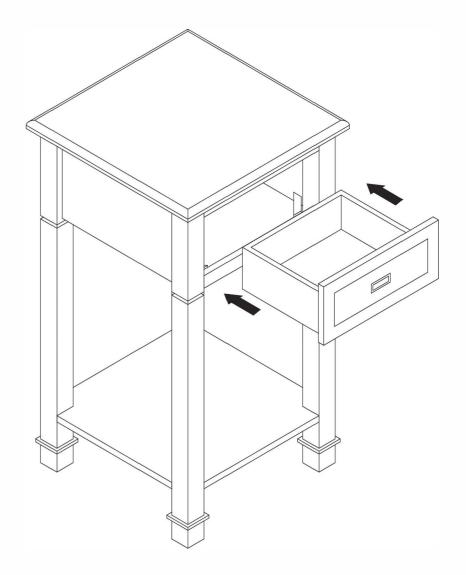
We strive to provide the best service and

reliable products for every one of our customers.

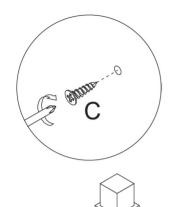
Many thanks and we look forward to you shopping with us again!



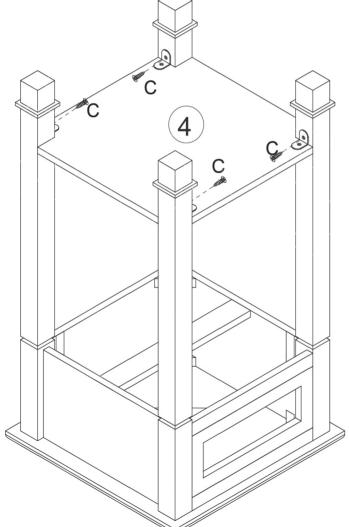
Step 4

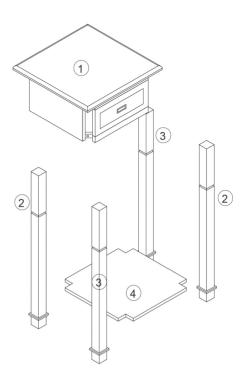






Assembly Tips: When every part is OK, You can tighten all screws in this step.





Assembly Tips: You must not tighten any screw yet until the table is assembled, when every part is OK, then tighten all the screws.

PARTS LIST

@Managamana A samagamana	Ø x4	Kamana	×8
A	В	•	•
×1			
•			





