

Sanibel™

Drop-in Bathroom Sink 442001

Features

- D-shaped basin.
- No overflow.
- Single faucet hole.
- 20-1/4" (514 mm) x 17-1/4" (438 mm) x 8" (203 mm)

Material

Vitreous china.

Installation

• Drop-in.



ADA

Codes/Standards

ASME A112.19.2/CSA B45.1 ADA ICC/ANSI A117.1

STERLING® Warranty - Toilets and Lavatories

See website for detailed warranty information.

Available Color/Finishes

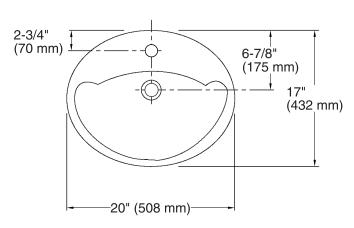
Color tiles intended for reference only.

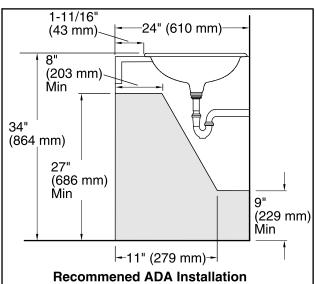
| Color | Code | Description |
|-------|------|-----------------|
| | 0 | White |
| | 96 | KOHI ER Riscuit |

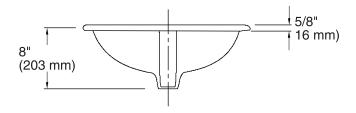


Sanibel™

Drop-in Bathroom Sink 442001







Technical Information

All product dimensions are nominal.

Bowl configuration: Single Installation: Drop-in

Bowl area (Only): Length: 17" (432 mm)

Width: 10-7/8" (276 mm)

Water depth: 4-7/8" (124 mm)

Number of deck holes: 1

Faucet hole(s): 1-3/16" (30 mm)
Drain hole: 1-3/4" (44 mm)

Template: 1003767-7, required, included

Notes

Install this product according to the installation instructions.

Measure your actual product for roughing-in details.

ADA compliant when installed to the specific requirements of these regulations.