

### NOTE:

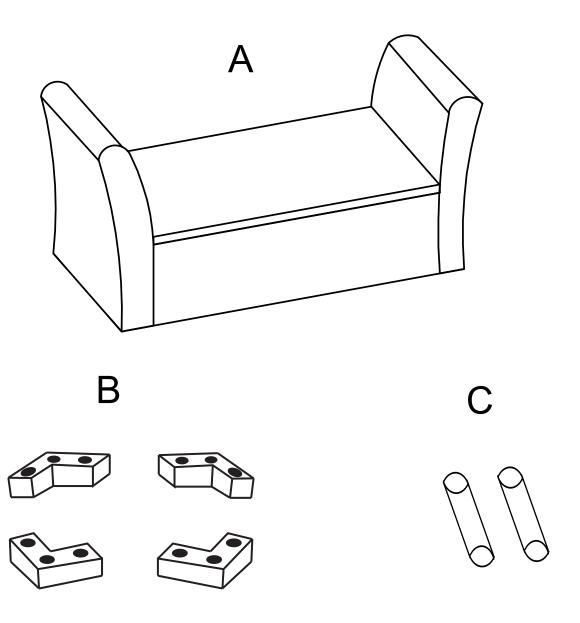
This brochure contains IMPORTANT safty info. Please read and keep for future reference.

#### MAINTAINANCE AND WARNING

- 1.Keep furniture away from heat sources.
- 2.Do not clean furniture with harsh cleaner or polishes.Do not use detergents, solvents, abrasives, spray packs or leather cleaner. Use non-color mild soa with warm water to clean spills (Mix 1:10 soap to water).
- 3.Do not place furniture under direct sunlight, material will possibly fade over time.
- 4.Do not use on site dry cleaning machine. Children should not climb or jump on the furniture.
- 5.Do not write on furniture that is not protected by a padded barrier.
- 6. Not for commercial use, only for residential use.




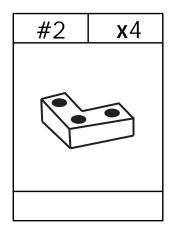
# **EXPLOSIVE VIEW**

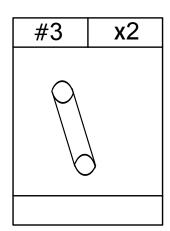


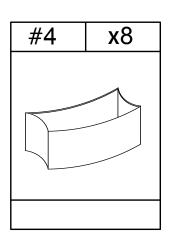


## **PARTS LIST**

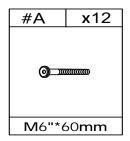




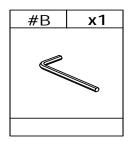




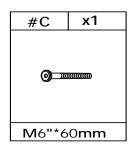
#### **HARDWARE LIST**



#### **TOOL LIST**

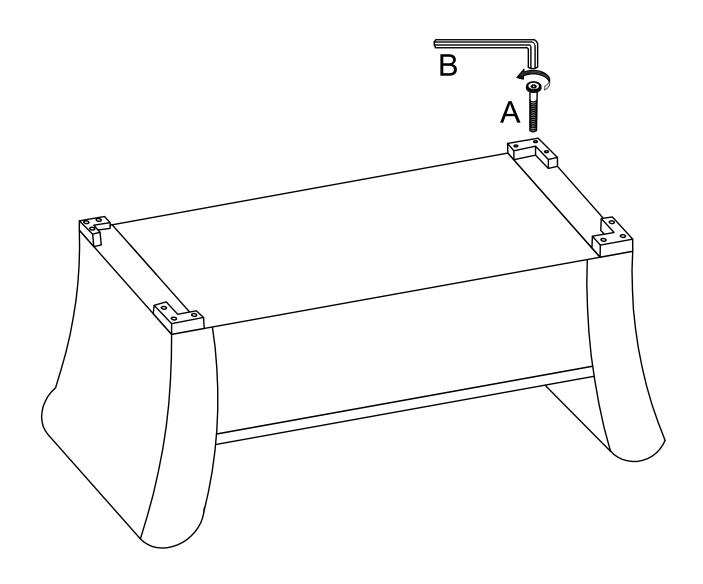


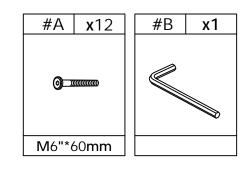
#### HARDWARE SPARE LIST



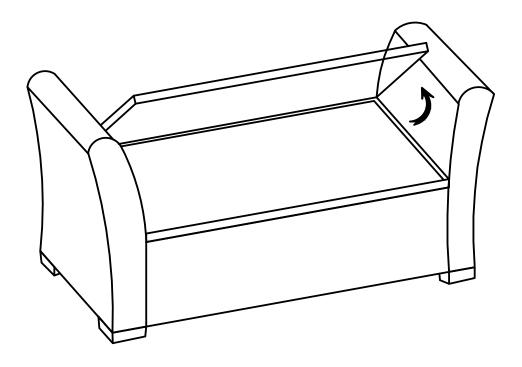
04/07

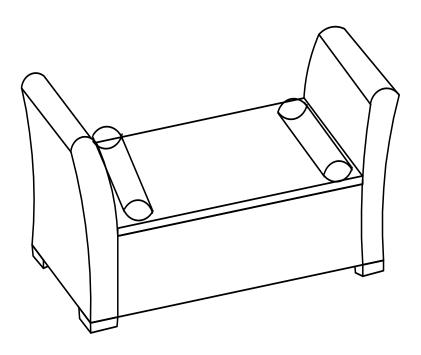
# ASSEMBLY INSTRUCTIONS STEP-1





# ASSEMBLY INSTRUCTIONS STEP-2





### WARRANTY

- 1.We strive to offer high-quality products, and we also try our best to satisfy each and every customer that orders from us with product or service as needed.
- 2.We provide 30 days warranty starting from the time you receive the item. Each customer must provide a record of their order such as the order number, or item receipt for any items that are out of the warranty period you may also still receive.
- 3. Replacement parts by purchasing them with our company if they are available.

Appreciate your purchasing from us. Pop up your life by our furniture piece!